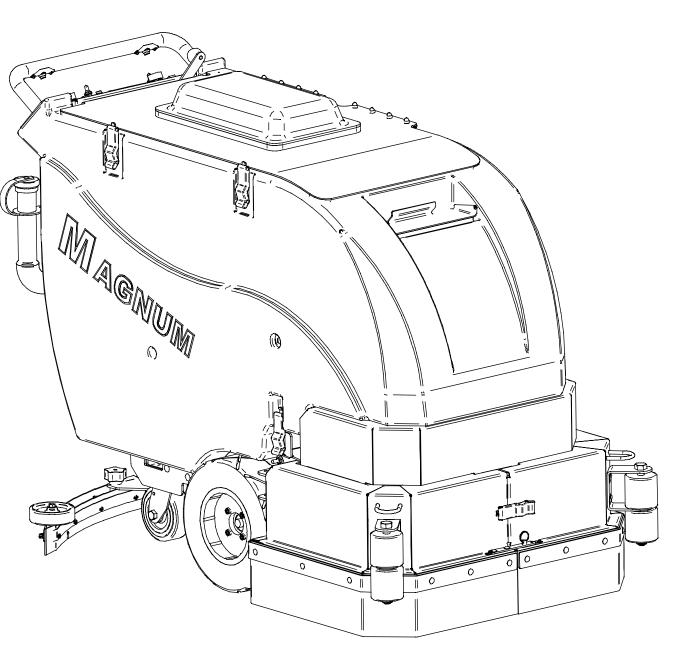
国 の MAC NO MA



R.P.S Corporation P.O. Box 241 Racine Wisconsin 53401

Phone: 1-800-450-9824 Fax: 1-866-632-6961

Soap Choices	4
Actuator Lift Assembly	6
Caster Foot Assembly	8
Frame Assembly	
Frame Assembly	12
Vac Motor Assembly	14
Tank Baffle	15
Tank Assembly	16
Tank Assembly	18
Tank Lid Assembly	20
Squeegee Trail Arm Assembly	22
Control Panel Assembly	24
Control Panel Assembly	26
Control Panel Assembly	28
35 Inch Squeegee Assembly	30
38 Inch Squeegee Assembly	32
Cylindrical Door Assembly	34
Cylindrical Deck Assembly (before serial # 50000)	36
Cylindrical Deck Assembly (Serial # 50000 and greater)	38
Cylindrical Deck Assembly (before serial # 50000)	40
Cylindrical Deck Assembly (before serial # 50000)	44
Cylindrical Deck Assembly (Serial # 50000 and greater)	46
Disk Scrub Deck Assembly	48
Disk Scrub Deck Assembly	50
Attach Disk Scrub Deck and Bandeau Cover	52
Attach Cylindrical Scrub Deck and Bandeau Cover	54
Option #253-10 Spray Jet System	56
Electric Squeegee Lift (optional)	58
Vac Wand Kit (optional)	60
Side Brooms	62
Jaws	
Left Shroud	66
Right Shroud	67
SUDS System	68



Industrial • Commercial • Environmentally Safe

TRADITIONAL DRUMS / TOTES



DEMO / RENTAL QUARTS



WALL-MOUNTED SUPERCON

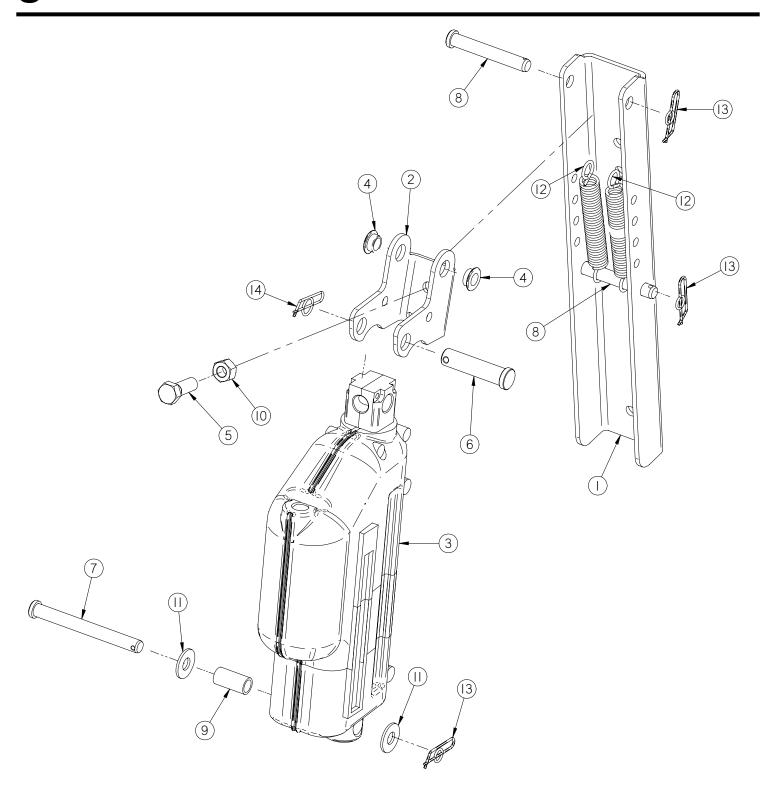


ONBOARD AUTO DISPENSING

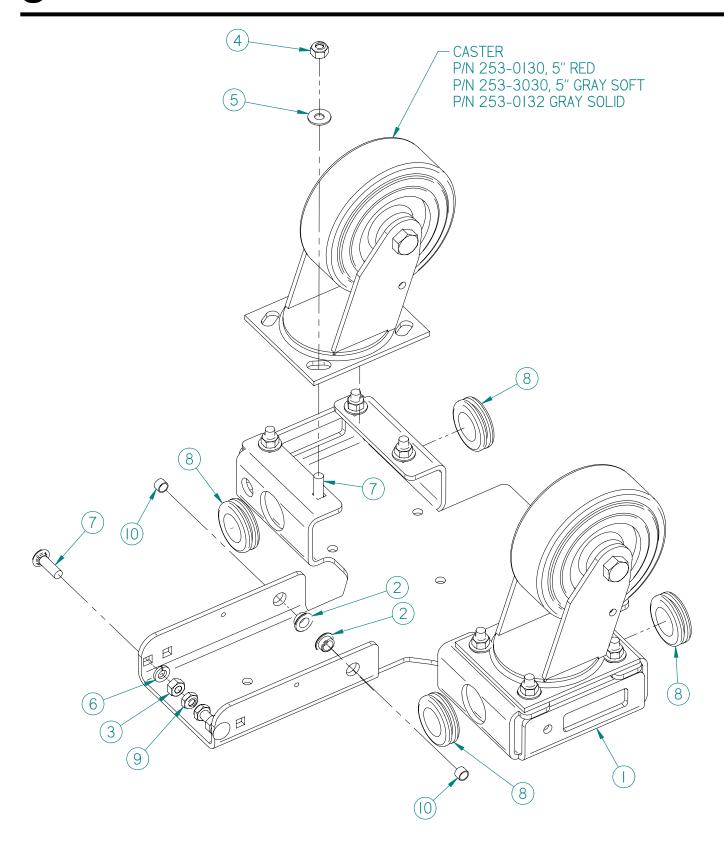


Onboard **FORMULAS** Availability 707 Citrus Green An environmentally cleaner that works! It is a solvent free degreaser that works on oil, carbon, even rubber marks. sups Incorporates the latest technology in "Green Cleaning". 733 Low pH Safe on most surfaces not harmed by water alone. sups Low scale formula to prevent alkali buildup in cleaning equipment, while offer detergent to emulsify oil. 755 High Power Ideal solvent fortified degreaser. This butyl based detergent is penetrating, fast acting, and deep cleaning su^{DS} with built-in corrosion inhibitors. It is our most effective degreaser. 757 Gloss A high gloss detergent designed to dry to a bright shine. It is ideal for use on finished surfaces, tile, epoxy, or sups enamel. The special formula removes salt residue, scuff marks and dirt, while leaving no residue behind. The result is a clean, non-slip surface, ready for immediate use. 797 HD The Heavy Duty concentrate is a Super alkaline detergent, formulated for heavy soil, grease, and thick su^{DS} buildup. Popular in machine shops, auto and truck repair, and other facilities with oil, hydraulic fluids and cutting oils. **Below Sold in bulk concentrate only. Not available as a SuperCon, PowerDose or SUDS product. 727 Pretreat** Designed to quickly remove tire marks, oil stains and buildup that has accumulated. This pretreat uses the powerful cleaning of natural citrus extract and is intended to be used directly on the floor at 100% concentrate. 744 Tough Stuff** Ideal for applications with Hard Water problems. It is safe to use in pressure washers and automatic scrubbers. The formulation enhances soil suspension, digests oil and grease, while supporting extra water conditioner. Distributed by: **PowerCat** P.O. Box 503 Racine. WI 53404-0503 Phone: 414-745-9337 Fax: 262-632-1630 PowerCat, LLC, 2008 www.powercatsolutions.com

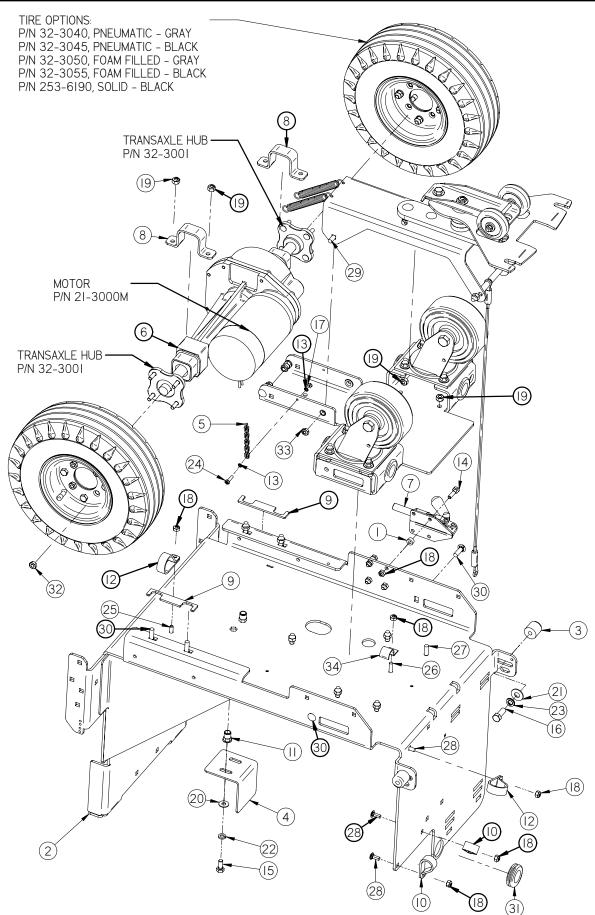




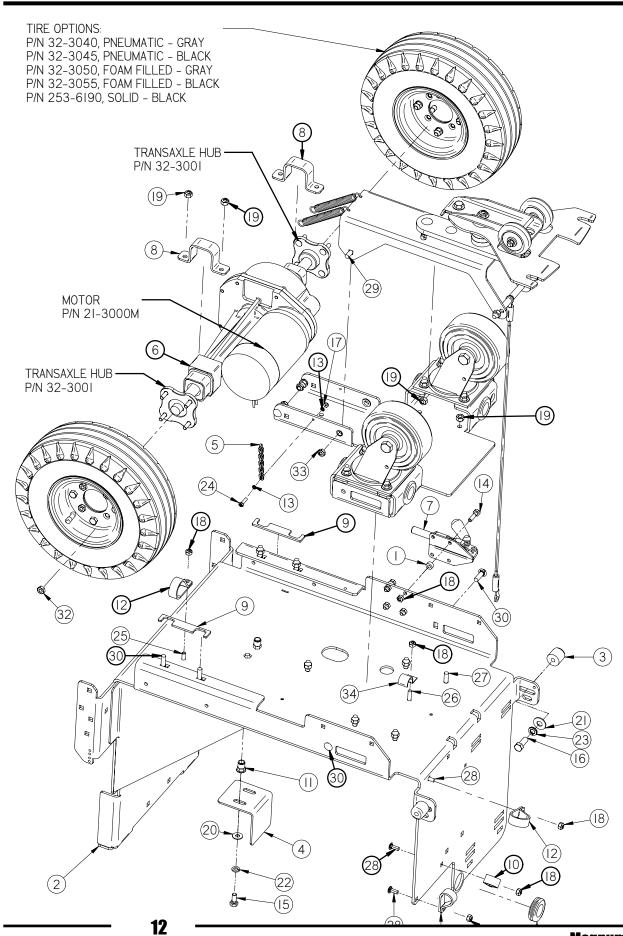
	D 1 1 1	D 1 D 1 11	
Item	Part Number	Part Description	Qty
I	190-1155	ACTUATOR ANCHOR	
2	253-1150	ACTUATOR ARM	-
3	253-2210	4" STROKE 24V ACTUATOR 1000 LB LOAD	
4	290-1233	3/8" ID, I/2" OD, I/4" LG BEARING	2
5	H-01219	HCS 3/8"- 24 X I I/8" SS	-
6	H-0156771	CLEVIS PIN, I/2" OD X 2" LG	
7	H-0156943	3/8" X 3-1/2" CLEVIS PIN	
8	H-15675	CLEVIS PIN, 3/8" X 2-1/2"	2
9	H-63917	SLEEVE, .50 OD X .375 ID X I.0 LG	-
10	H-70732	HN 3/8"- 24 SS	-
Ш	H-71017	FW 3/8" X 7/8" SS	2
12	H-96544	SPRING, 4-1/8" LG, 9/16" OD	2
13	H-RUEI4	3/8" RUE RING COTTER	3
14	H-RUE22	I/2" RUE RING COTTER	



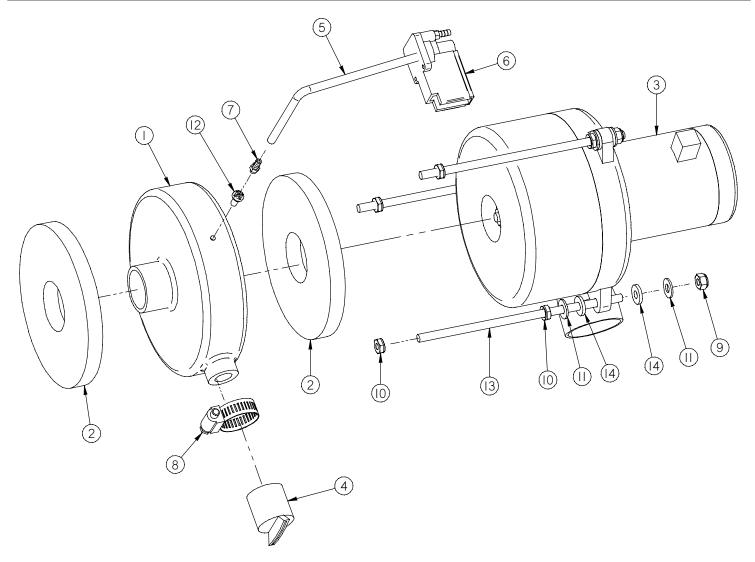
Item	Part Number	Part Description	Qty
	253-1380	CASTER FOOT	- [
2	290-1233	3/8" ID, I/2" OD, I/4" LG BEARING	2
3	H-70711	HN 5/16"- 18 SS	2
4	H-70861	NYLOK 5/16" - 18 SS	8
5	H-71015	FW 5/16" X 3/4" SS	8
6	H-71065	LW 5/16" SS	2
7	H-74430	CB 5/16"- 18 X 1" SS	10
8	H-9307K74	GROMMET, I" ID X I-3/4" OD BUNA-N	4
9	H-NJ05C	JNYL 5/16"- 18 SS	2
10	M-639IK403	.312 ID X .375 OD X .25 LG BEARING SLEEVE	2



Item	Part No.	Part Description	Qty.
I	21-2211	SPACER I/2 OD X I/4"	4
2	253-1000	MAINFRAME WELDMENT	I
3	253-1060	BOSS	2
4	253-1470	BATTERY TRAY BRACKET	
5	253-1618	GROUNDING CHAIN, 12"	
6	253-3009	TRANS AXLE	
7	253-4000	PARKING BRAKE (OPTIONAL)	
8	32-0999	AXLE MOUNT	2
9	7-128B	CASTER SPACER	2
10	H-0127295	RUBBER LOOP CLAMP, 3/4"	2
	H-312HCN	HCN 5/16"-18	2
12	H-3225T	RUBBER LOOP CLAMP, I-1/2"	2
13	H-33733	#6 STAR WASHER	2
14	H-70005	HCS I/4"- 20 X I" SS	4
15	H-70053	HCS 5/16"- 18 X 3/4" SS	2
16	H-70105	HCS 3/8"- 16 X I" SS	2
17	H-70855	NYLOK #6-32 SS	
18	H-70860	NYLOK 1/4"- 20 SS	9
19	H-7086I	NYLOK 5/16" - 18 SS	Ш
20	H-71015	FW 5/16 ID X 3/4 OD SS	2
21	H-71017	FW 3/8 ID X 7/8 OD SS	2
22	H-71065	LW 5/16" SS	2
23	H-71067	LW 3/8" SS	2
24	H-72388	PPH #6-32 X 3/4" SS	
25	H-72708	FHP I/4"- 20 X 3/4"	
26	H-72710	FHP I/4"- 20 X I" SS	
27	H-73908	FHSCS 5/16"- 18 X 1" SS	5
28	H-74418	CB I/4"- 20 X 5/8" S/S	3
29	H-74429	CB 5/16"- 18 X 3/4" SS	2
30	H-74430	CB 5/16"- 18 X 1" SS	6
31	H-9307K74	GROMMET, I" ID X I-3/4" OD BUNA-N	
32	H-FAN5	LUG NUT 5/16"-18 SS	8
33	H-NJ05C	JNYL 5/16"- 18 SS	2
34	M-9434T27	3/4" DIA I HOLE TUBE STRAP	

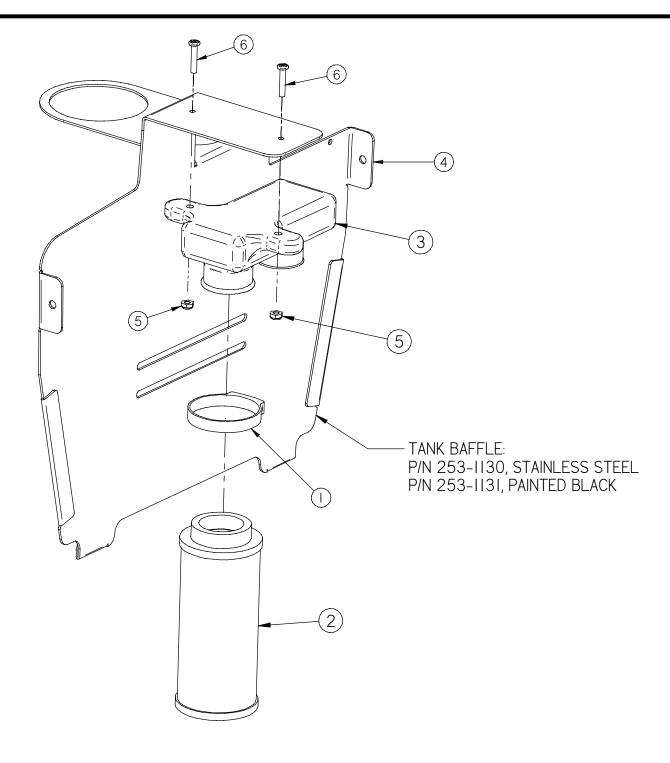


Item	Part No.	Part Description	Qty.
	21-2211	SPACER I/2 OD X I/4"	4
2	253-1000	MAINFRAME WELDMENT	
3	253-1060	BOSS	2
4	253-1470	BATTERY TRAY BRACKET	-
4 5	253-1618	GROUNDING CHAIN, 12"	
6	253-3009	TRANS AXLE	
7	253-4000	PARKING BRAKE (OPTIONAL)	
8	32-0999	AXLE MOUNT	2
9	7-128B	CASTER SPACER	
10	H-0127295	RUBBER LOOP CLAMP, 3/4"	2
П	H-312HCN	HCN 5/16"-18	
12	H-3225T	RUBBER LOOP CLAMP, I-I/2"	2
13	H-33733	#6 STAR WASHER	2
14	H-70005	HCS I/4"- 20 X I" SS	4
15	H-70053	HCS 5/16"- 18 X 3/4" SS	2
16	H-70105	HCS 3/8"- 16 X I" SS	2
17	H-70855	NYLOK #6-32 SS	-
18	H-70860	NYLOK 1/4"- 20 SS	9
19	H-70861	NYLOK 5/16" - 18 SS	Ш
20	H-71015	FW 5/16 ID X 3/4 OD SS	2
21	H-71017	FW 3/8 ID X 7/8 OD SS	2
22	H-71065	LW 5/16" SS	2 2 2
23	H-71067	LW 3/8" SS	2
24	H-72388	PPH #6-32 X 3/4" SS	-
25	H-72708	FHP I/4"- 20 X 3/4"	-
26	H-72710	FHP 1/4"- 20 X 1" SS	-
27	H-73908	FHSCS 5/16"- 18 X 1" SS	5
28	H-74418	CB I/4"- 20 X 5/8" S/S	3
29	H-74429	CB 5/16"- 18 X 3/4" SS	2
30	H-74430	CB 5/I6"- I8 X I" SS	6
31	H-9307K74	GROMMET, I" ID X I-3/4" OD BUNA-N	
32	H-FAN5	LUG NUT 5/16"-18 SS	8
33	H-NJ05C	JNYL 5/16"- 18 SS	2
34	M-9434T27	3/4" DIA I HOLE TUBE STRAP	

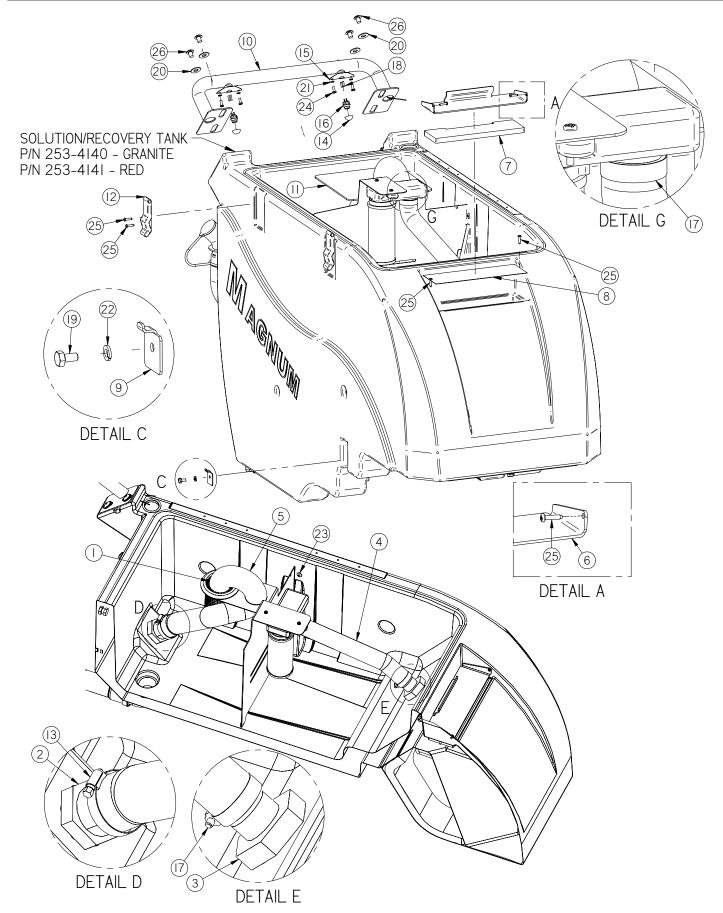


Item	Part Number	Part Description	Qty
	190-1450	VAC BOX	Ī
2	190-3002	VAC MOTOR GASKET	2
3	190-5250	VAC MOTOR, 3/4 HP, TANGENTAL	-
4	253-1505	LOADER VALVE	
5	253-8006	CLEAR TUBE, I/8" ID X I/4" OD X ? LG	
6	390-2328	SWITCH, VACUUM SHUTOFF	
7	390-2328A	VACUUM SWITCH BARB	
8	H-62005	CLAMP 5/8"- I-I/2" SS	
9	H-70860	NYLOK 1/4"- 20 SS	3
10	H-70925	KN 1/4-20 S/S	6
	H-71013	FNW I/4" X 5/8" SS	6
12	H-72515	PPH #10-32 X 1/2" S/S	Ī
13	H-WI579I94	1/4-20 X 7" FT STUD S/S	3
14	M-90130A029	.25" NEOPRENE WASHER	6

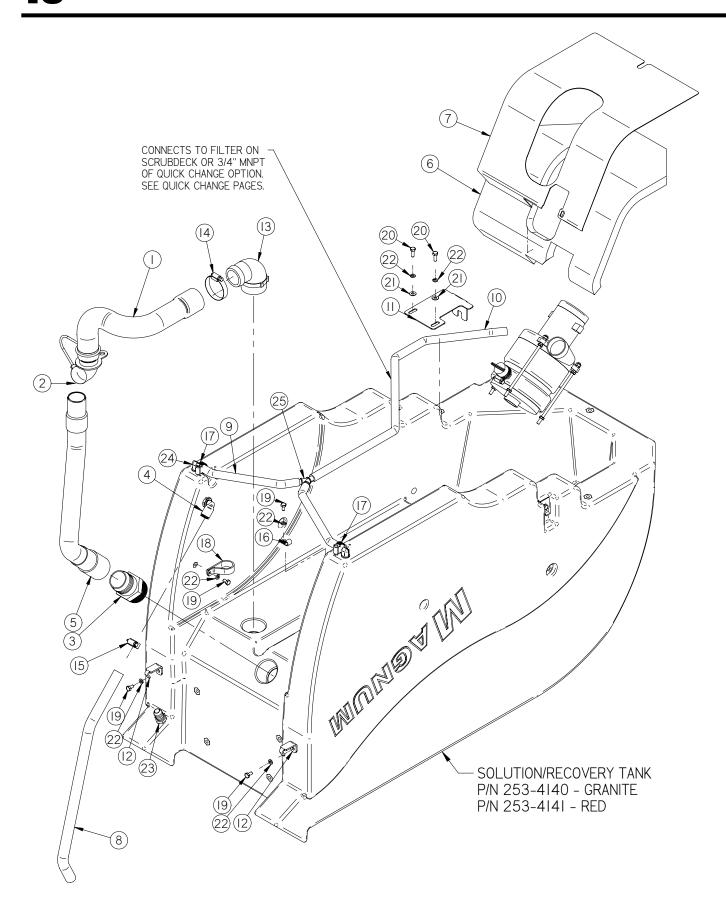
NOTE: ITEMS 5, 6, 7 ARE OPTION #253-28 VACUUM ELECTRIC SHUT-OFF.



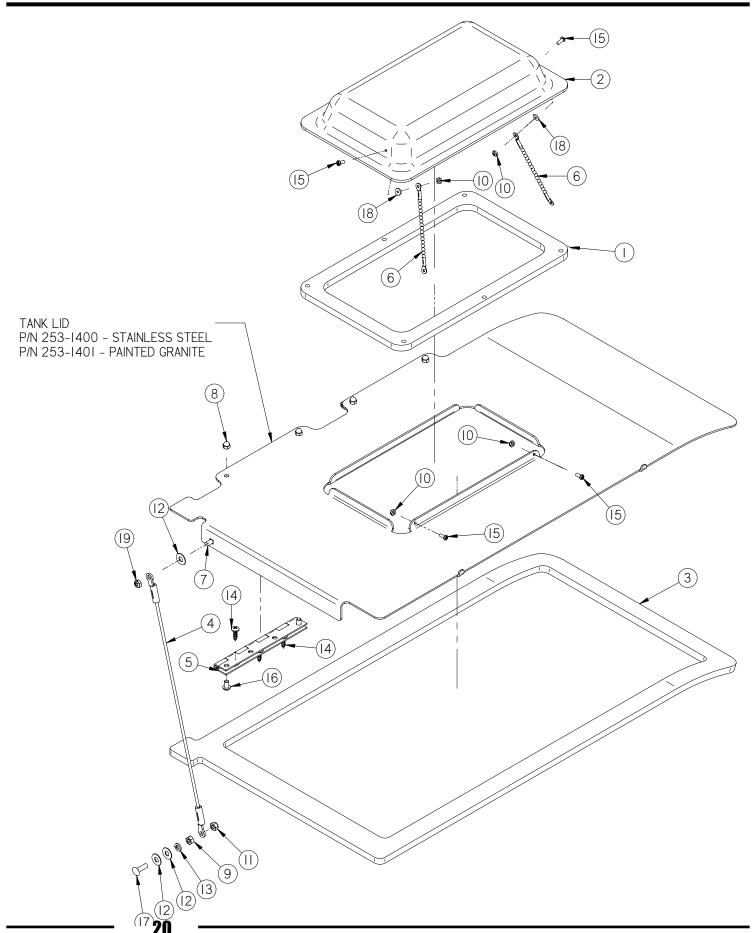
Item	Part Number	Part Description	Qty
	21-4028	SNAP GRIP CLAMP	
2	21-4085	VAC SCREEN	
3	21-7060	VAC BOX	ı
4	253-1131	BAFFLE, PAINTED	
5	H-70858	NYLOK #10-32 SS	2
6	H-72536	PPH #10-32 X I" S/S	2



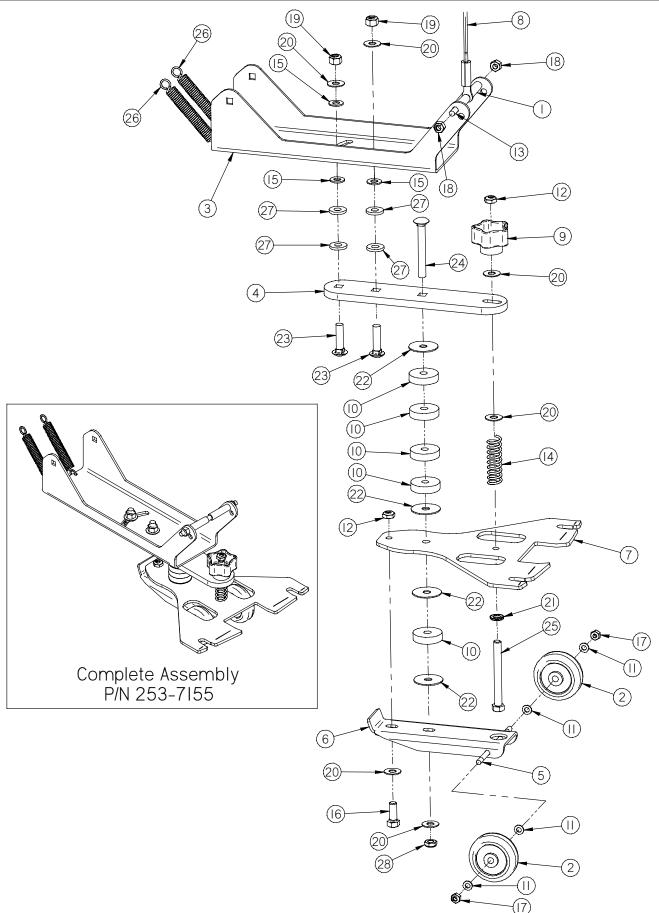
Item	Part Number	Part Description	Qty
	170-8911	SCREEN STRAINER, 4-I/4" LG	
2	190-1210	2.0" MNPT X 2.0" BARB, PVC	I
3	190-1215	2.0" MNPT X I.50" BARB, PVC	I
4	253-0120	I-I/2" ID X 19" LG WIRE REINF. BLACK HOSE, NO CUFFS	-
5	253-0121	2.0" ID x 27.0" LG MW255 GRAY MG HOSE, NO CUFFS	ı
6	253-1180	SOLUTION FILL LID	
7	253-1190	SOLUTION FILL LID GASKET	-
8	253-1220	SCREEN	
9	253-1240	CLIP	2
10	253-1280	HANDLEBAR	
Ш	370-1129	TANK BACK SPLASH	
12	4-124	LATCH	2
13	5-719	CLAMP 9/16 - 2 1/2 " SS	
14	7-227	BUTTON COVER	
15	7-228	SWITCH MOUNT PLATE	
16	7-229	PUSH BUTTON SWITCH	
17	H-0427612	CLAMP 3/4"- I-3/4" SS	2
18	H-108	HEAT SHRINK	
19	H-7000I	HCS I/4"-20 X I/2 SS"	2
20	H-71017	FW 3/8 ID X 7/8 OD SS	2
21	H-71059	LW #10, SS	
22	H-71063	LW I/4" SS	
23	H-71894	#14 X I" SELF TAPPING SCREW	2
24	H-72515	PPH #10-32 X 1/2" S/S	- [
25	H-72536	PPH SMS #8 X 3/4" SS	5
26	H-73811	BHSCS 3/8"- 16 X 1/2" SS	2



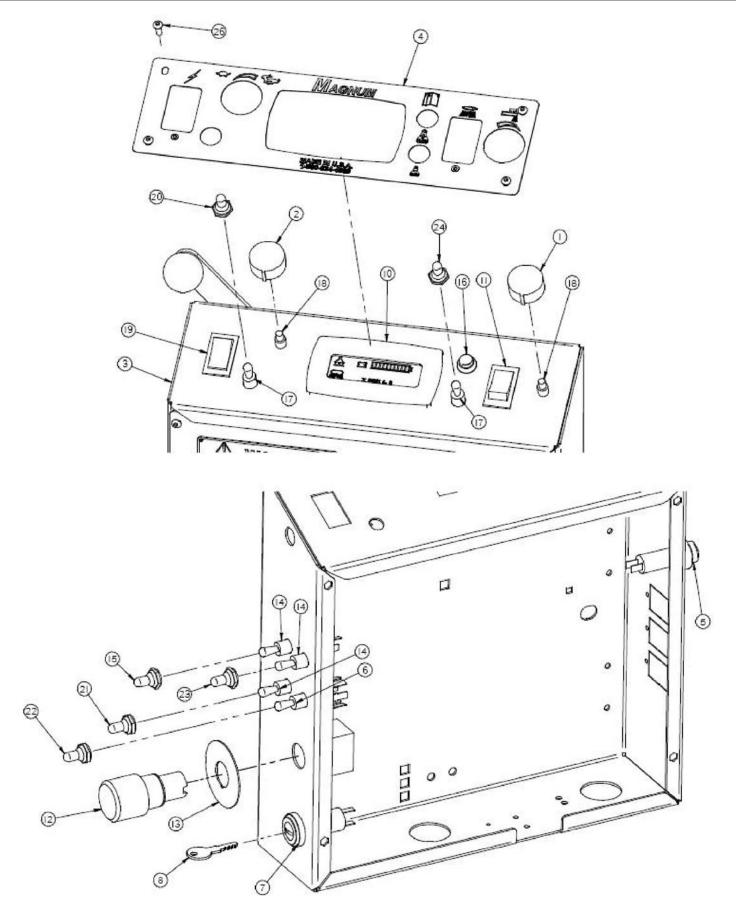
Item	Part Number	Part Description	Qty
- 1	170-7210	DRAIN HOSE	
2	170-7211	HOSE CAP	1
3	190-1210	2.0" MNPT X 2.0" BARB, PVC	1
4	190-5779	ELBOW, MALE I/2" NPT X I/2" TUBE OD, GLASS FILLED NYLON	1
5	253-0111	HOSE, I.50" ID X 38.50" LG.	1
6	253-1137	VAC MOTOR INSULATION	Ι
7	253-1139	INSULATION SUPPORT	1
8	253-1370	CLEAR HOSE, 3/4" ID X I.0" OD X 26" LG	1
9	253-1604	I/2" ID X II-I/2" LG WIRE REINF. CLEAR TUBE	2
10	253-1605	I/2" ID X 36-I/2" LG WIRE REINF. CLEAR TUBE	1
	253-4100	WIRE PLATE	1
12	253-9491	HOOK	2
13	290-7040	2" NPT X 2" BARB ELBOW, BLACK	1
14	5-719	CLAMP 9/16 - 2 1/2 " SS	I
15	5-848	CLAMP 9/16"- I 1/16" SS	I
16	H-0127288	#6 3/8" RUBBER LOOP CLAMP	1
17	H-08I	CLAMP 7/16"- 25/32" SS	2
18	H-3225T	RUBBER LOOP CLAMP, I-I/2"	1
19	H-70001	HCS I/4"-20 X I/2 SS"	4
20	H-70003	HCS I/4"- 20 X 3/4" SS	2
21	H-71013	FW I/4" X 5/8" SS	2
22	H-71063	LW 1/4" SS	6
23	M-5346K68	1/2" MNPT X 3/4" BARB, BRASS	1
24	M-53525K58	ELBOW, I/2" MNPT X I/2" BARB, BRASS	Ι
25	M-5463K727	WYE, I/2", NYLON	



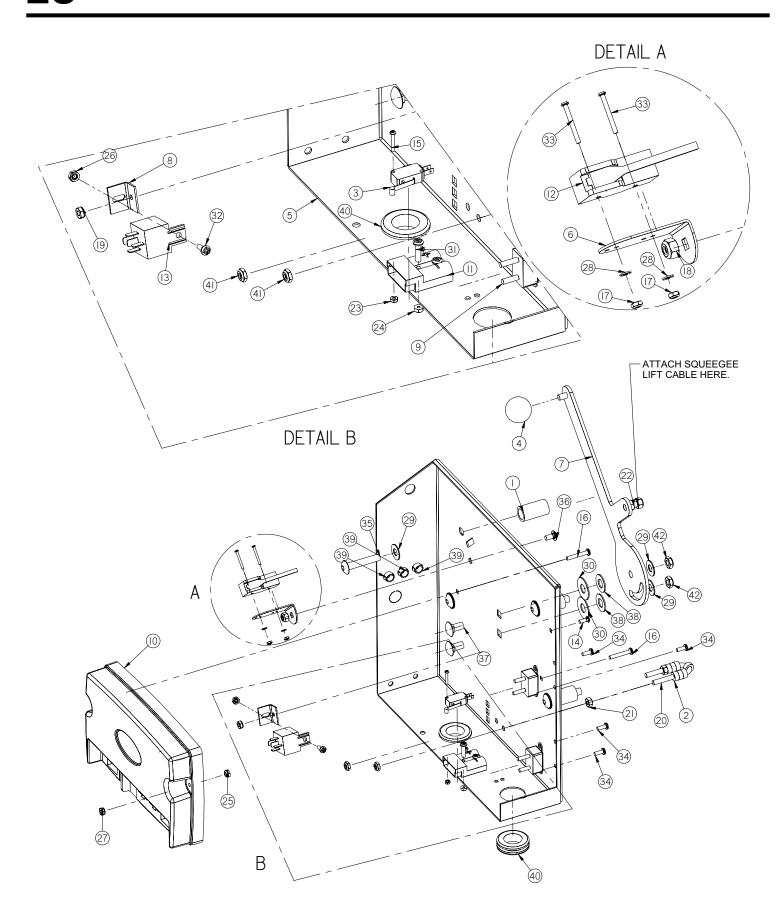
Item	Part Number	Part Description	Qty
I	190-1075	TANK CLEAR COVER GASKET	
2	190-1410	VAC FORMED CLEAR COVER	
3	253-1070	RECOVERY TANK LID GASKET	
4	253-1450	RECOVERY TANK CABLE, 20"	
5	32-8000	8" CONTINUOUS HINGE	2
6	370-4060	6" LANYARD	2
7	H-0172526	CB 5/16"- 18 X 5/8" SS	
8	H-37709	5/16-18 ACORN NUT	4
9	H-70711	HN 5/16"- 18 SS	
10	H-70858	NYLOK #10-32 SS	4
П	H-70861	NYLOK 5/16" - 18 SS	
12	H-71017	FW 3/8" X 7/8" SS	3
13	H-71065	LW 5/16" SS	
14	H-71894	#14 X I" SELF TAPPING SCREW	6
15	H-72515	PPH #10-32 X 1/2" S/S	4
16	H-73777	BHSCS 5/16-18 X 1/2"	4
17	H-74430	CB 5/I6"- I8 X I" SS	
18	H-90133	.170 ID X .50 OD X .093 TH NEOPRENE WASHER	2
19	H-NJ05C	JNYL 5/16"- 18 SS	



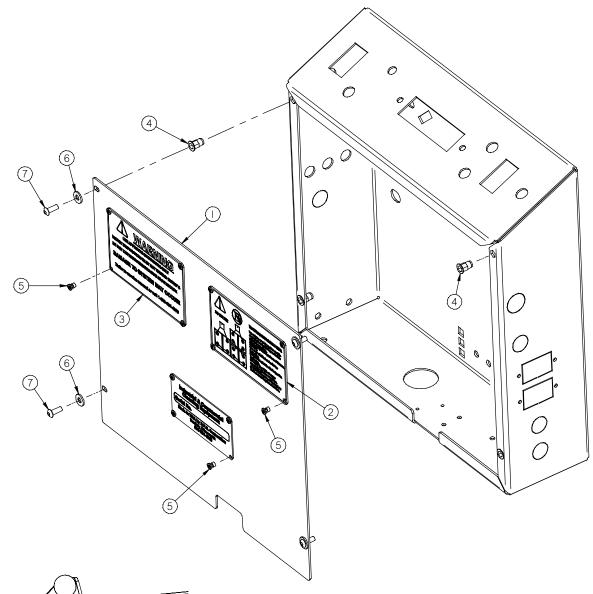
Item	Part Number	Part Description	Qty
	190-1055	TUBE, 5/16" ID X 7/16" OD X 1-5/8" LG	2
2	21-7570	BACK UP WHEEL (GREY)	2
3	253-7140	SQUEEGEE SWING PLATE	- 1
4	253-7150	SQUEEGEE TRAIL ARM	
5	253-7160	SQUEEGEE WHEEL AXLE	
6	253-7220	SQUEEGEE TRAIL MOUNT	
7	253-7610	SQUEEGEE TRIANGLE PLATE	
8	253-7890	SQUEEGEE LIFT CABLE, 27-5/8"	
9	290-5787	STAR KNOB, 3/8-24 THREAD	
10	4-446	GROMMET-3/8 ID X I-I/2 OD X .375	5
П	H-00283	FW I/4" NYLON	4
12	H-0171004	JNYL 3/8- 24 SS	2
13	H-10097811	5/16-18 X 5" DOUBLE ENDED STUD S/S	
14	H-III	SPRING, I/2" ID X 2-I/2" LG	
15	H-4440024	FW 3/8" X 3/4" NYLON	3
16	H-70142	HCS 3/8"- 24 X I" S/S	
17	H-70860	NYLOK 1/4"- 20 SS	2
18	H-70861	NYLOK 5/16" - 18 SS	2
19	H-70862	NYLOK 3/8"-16 SS	2
20	H-71017	FW 3/8" X 7/8" SS	6
21	H-71067	LW 3/8" SS	
22	H-71217	FNW 3/8" X I-I/2" SS	4
23	H-74438	CB 3/8"- 16 X I-I/2" SS	2
24	H-74441	CB 3/8"- 16 X 3.0" SS	
25	H-92865A227	HCS 3/8"- 24 X 3.5" SS	
26	H-96544	SPRING, 4-1/8" LG, 9/16 OD, (42E)	2
27	H-98025	FW 3/8" GRADE 8	4
28	H-NJ06C	JNYL 3/8-16 SS	

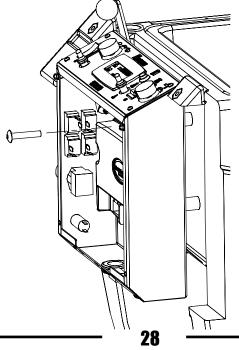


Item	Part Number	Part Description	Qty	Options
J.	21-4510	SOLUTION CONTROL KNOB, BLUE	- [
2	21-4520	SPEED CONTROL KNOB, RED	-1	5 5
3	253-2010	CONTROL PANEL BOX		
4	253-2013	CONTROL PANEL TOP PLATE	- 1	
5	253-2300	CHARGER STATUS INDICATOR	1	
6	253-283	SWITCH, TOGGLE, ON/OFF/ON (DPDT)	1	
7	290-234	KEY SWITCH	1	OPTIONAL
8	290-234A	KEY SET (REPLACE)	1	OPTIONAL
9	290-2815	CIR. BREAKER - 15A, 24V	1	
10	290-2891	LCD SCREEN	1	
П	5-234	SWITCH, ROCKER, DPDT, ON/ON	- 1	
12	5-300	EMERGENCY SHUT OFF	Ţ	OPTIONAL
13	5-301	EMERGENCY LEGEND PLATE	-1	OPTIONAL
14	5-892	TOGGLE, ON-OFF SPST	3	OPTIONAL
15	5-892A	PROTECTIVE BOOT, TOGGLE SWITCH, IGRAY)		OPTIONAL
16	7-229	PUSH BUTTON SWITCH	- 1	
17	7-283	SWITCH, TOGGLE, MOM/OFF/MOM (DPDT)	2	
18	7-292	5K POTENTIOMETER	2	
19	8-231	SWITCH, ON-OFF ROCKER SPST	- 1	
20	H-01196	PROTECTIVE BOOT, TOGGLE SWITCH, (RED)	1	
21	H-01197	PROTECTIVE BOOT, TOGGLE SWITCH, (YELLOW)	1	OPTIONAL
22	H-01198	PROTECTIVE BOOT, TOGGLE SWITCH, IGREEN)	1	
23	H-01199	PROTECTIVE BOOT, TOGGLE SWITCH, (BLUE)	-1	OPTIONAL
24	H-01200	PROTECTIVE BOOT, TOGGLE SWITCH, (BLACK)	-1	
25	H-1032HCN	HCN #10-32	2	
26	H-73743	BHSCS 10-32 X 1/2" SS	1	

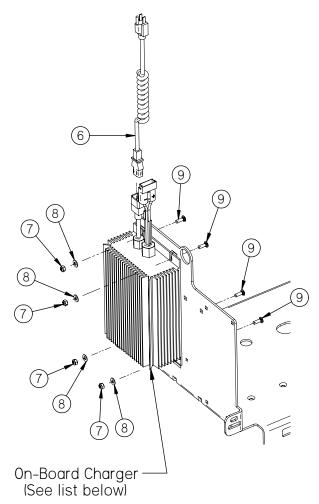


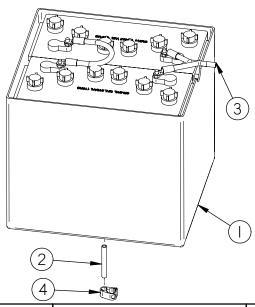
Item	Part Number	Part Description	Qty	Options
1	170-2700	SPACER, I-I/2" LG	ĺ	
2	21-2211	SPACER I/2 OD X I/4"	7	
3	21-2230	MICRO SWITCH	ı	OPTIONAL
4	21-7101	LIFT KNOB	ı	
5	253-2010	CONTROL PANEL BOX	ı	
6	253-2020	BRACKET, LIMIT SWITCH	ı	
7	253-7100	SQUEEGEE LIFT LEVER	ı	
8	290-2020	BRACKET	ı	
9	290-2815	CIR. BREAKER - 15A, 24V	ı	
10	390-2899	CONTROLLER V4	ı	
П	4-257	CONNECTOR, RED 50, WITH CONTACTS	ı	
12	5-223	LIMIT SWITCH	ı	
13	5-293	15 AMP RELAY	I	
14	H-0172518	CB #10-32 X I/2" SS	ı	
15	H-28667	PHP MS 4-40 X 3/4"	2	
16	H-29049	PPH #10-32 X 1/2"	2	
17	H-37006	NYLOK #4-40	2	
18	H-37018	NYLOK 1/4"-20	ı	
19	H-37408	KN #10-32	ı	
20	H-42003	U-B0LT, I/4-20 X 3/4" ID X 2-I/4" LG, S/S	ı	
21	H-70710	HN I/4"- 20 SS	2	
22	H-70711	HN 5/16"- 18 SS	ı	
23	H-70854	NYLOK #4-40 SS	2	
24	H-70855	NYLOK #6-32 SS	2	
25	H-70858	NYLOK #10-32 SS	2	
26	H-70922	KN #8-32		
27	H-70923	KN #10-32 SS	2	
28	H-71004	FW I/8" X 5/I6" SS	2	
29	H-71017	FW 3/8 ID X 7/8 OD SS	6	
30	H-71021	FW 1/2 ID X 1-1/4 OD SS	2	
31	H-72388	PPH #6-32 X 3/4" SS	2	
32	H-72398	PPH #8-32 X I/2" S/S	I	
33	H-72494	PPH #4-40 X I" S/S	2	
34	H-72515	PPH #10-32 X 1/2" S/S	4	
35	H-73819	BHSCS 3/8"- 16 X 2" S/S	4	
36	H-74417	CB I/4"- 20 X .5" SS	I	
37	H-74444	CB 3/8"- 16 X 3/4" SS	2	
38	H-76065	FW I/2" NYLON	2	
39	H-85985	HOLE PLUG I/2"	3	OPTIONAL
40	H-9307K74	GROMMET, I" ID X I-3/4" OD BUNA-N	2	
41	H-NJ04C	JNYL 1/4" - 20 SS	2	
42	H-NJ06C	JNYL 3/8- 16 SS	2	





Item	Part Number	Part Description	Qty	Options
	253-2006	CONTROL PANEL COVER		
2	253-7280	EXPLOSION WARNING PLATE		
3	5-728	DETERGENT WARNING PLATE		
4	H-I032HCN	HCN #10-32	4	
5	H-41007	AB4-3A BLIND RIVET	12	
6	H-71009	FW #10 SS	4	
7	H-73743	BHSCS 10-32 X 1/2" SS	4	

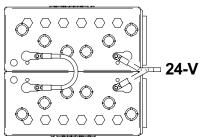




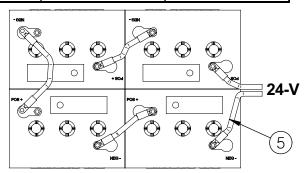
Item	Part Number	Part Description	Qty
	21-0000	2000 SERIES BATTERY TRAY	
2	253-1608	BLACK HOSE, 3-1/4" LG	
3	253-1900	WIRE HARNESS, COMPLETE	_
4	M-503IKI2	CLAMP STYLE PINCH VALVE	_
5	253-1901	WIRE HARNESS, COMPLETE	
6	253-3444	EXTENDED COIL, 16A WG, 3	-
		CONDUCTOR	
7	H-70860	NYLOK 1/4"- 20 SS	4
8	H-71013	FW I/4 ID X 5/8 OD SS	4
9	H-74419	CB I/4"- 20 X .75" SS	4

WHICH BATTERY CHARGER TO USE WITH BATTERY SELECTION						
Battery Part Number	Off-Board Charger	Off-Board Charger	On-Board Charger	On-Board Charger		
& Description	North American	Export	North American	Export		
2-271 (12V, 210 AH)	21-2440	21-2442	253-2445	253-2442		
250-2113 (6V, 240 AH)	21-2440	21-2442	253-2445	253-2442		
370-2117 (6V, 305 AH)	7-244	7-251	N/A	N/A		
250-2114 (6V, 260 AH, M.F.)	21-2450	21-2451	253-2452	253-2453		
250-2112 (6V, 325 AH, M.F.)	21-2450	21-2451	253-2452	253-2453		
253-2110 (12V, 175 AH)	21-2440	21-2442	253-2445	253-2442		

Note: Japan & Korea are not included for list above.

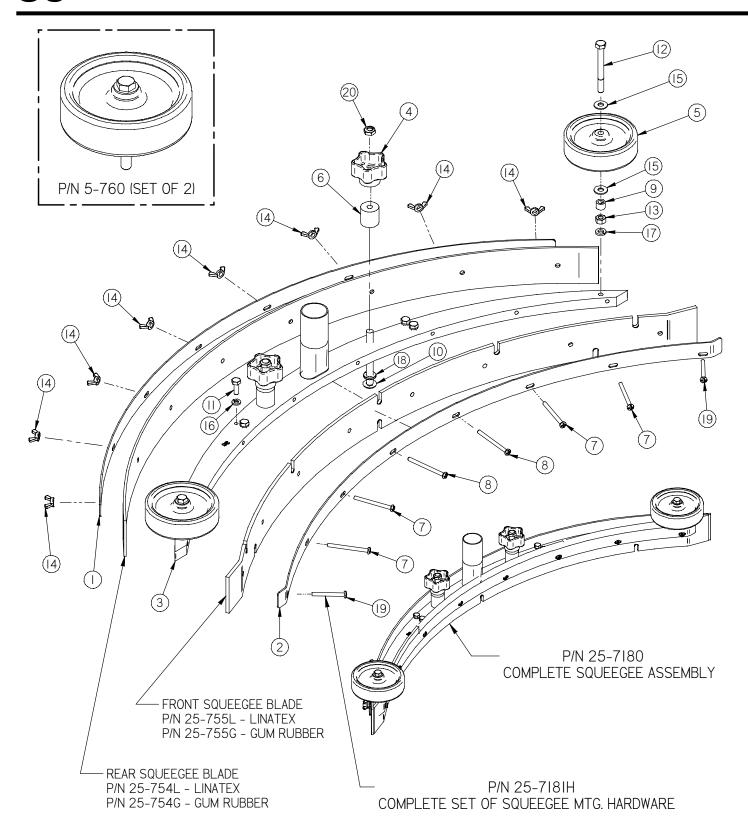


(2) 12-V BATTERY WIRING DIAGRAM

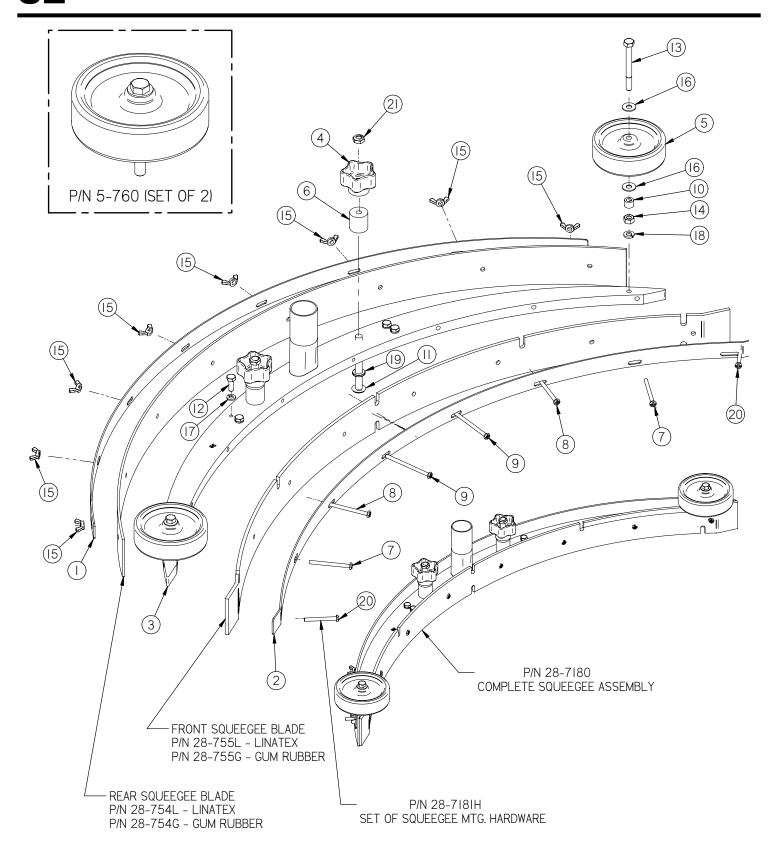


(4) 6-V BATTERY WIRING DIAGRAM

29



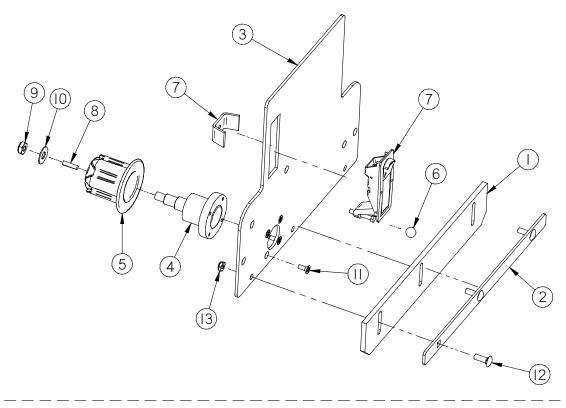
Item	Part No.	Part Description	Qty
	25-7160	SQUEEGEE BAND, REAR	
2	25-7170	SQUEEGEE BAND, FRONT	
3	25-7181	35" SQUEEGEE BODY	
4	290-5786	STAR KNOB, 3/8-16 THREAD	2
5	5-760B	4" SIDE WHEEL (GREY)	2
6	5-846	STANDOFF, I.03"	2
7	H-00249	PPH #10-32 X 2 I/4" SS	4
8	H-00288	PPH #10-32 X 2 1/2" SS	2
9	H-33371	5/16" ID SHAFT COLLAR	2
10	H-37350	BHSCS 3/8"- 16 X 3-1/2" S/S	2
Ш	H-70003	HCS I/4"- 20 X 3/4" SS	4
12	H-70065	HCS 5/16"- 18 X 3" SS	2
13	H-70711	HN 5/16"- 18 SS	2
14	H-70908	WINGNUT 10-32 SS	8
15	H-71015	FW 5/16" X 3/4" SAE SS	4
16	H-71063	LW I/4" SS	4
17	H-71065	LW 5/16" SS	2
18	H-71067	LW 3/8" SS	2
19	H-72555	PPH #10-32 X I 3/4" SS	2
20	H-NJ06C	JNYL 3/8-16 SS	2



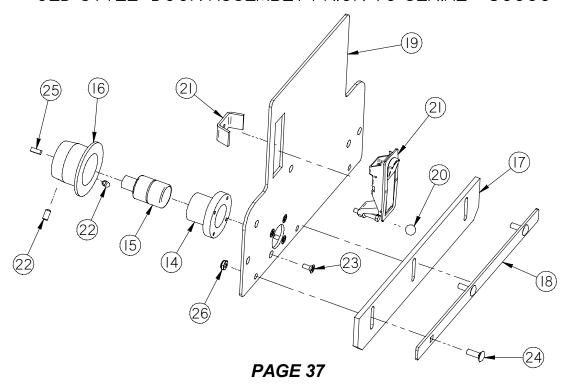
Item	Part No.	Part Description	Qty,
	28-7160	38" SQUEEGEE BAND, REAR	
2	28-7170	38" SQUEEGEE BAND, FRONT	1
3	28-7181	38" SQUEEGEE BODY	I
4	290-5786	STAR KNOB, 3/8-16 THREAD	2
5	5-760B	4" SIDE WHEEL (GREY)	2
6	5-846	STANDOFF, I.03"	2
7	H-00249	PPH #10-32 X 2 I/4" SS	2
8	H-00288	PPH #10-32 X 2 1/2" SS	2
9	H-0170368	PPH #10-32 X 3.0" SS	2
10	H-33371	5/16" ID SHAFT COLLAR	2
Ш	H-37350	BHSCS 3/8"- 16 X 3-1/2" S/S	2
12	H-70003	HCS I/4"- 20 X 3/4" SS	4
13	H-70065	HCS 5/16"- 18 X 3" SS	2
14	H-70711	HN 5/16"- 18 SS	2
15	H-70908	WINGNUT 10-32 SS	8
16	H-71015	FW 5/16" X 3/4" SAE SS	4
17	H-71063	LW I/4" SS	4
18	H-71065	LW 5/16" SS	2
19	H-71067	LW 3/8" SS	2
20	H-72555	PPH #10-32 X I 3/4" SS	2
21	H-NJ06C	JNYL 3/8- 16 SS	2

CYLINDRICAL DOOR ASSEMBLY

"NEW STYLE" DOOR ASSEMBLY SERIAL #50000 & GREATER



"OLD STYLE" DOOR ASSEMBLY PRIOR TO SERIAL #50000



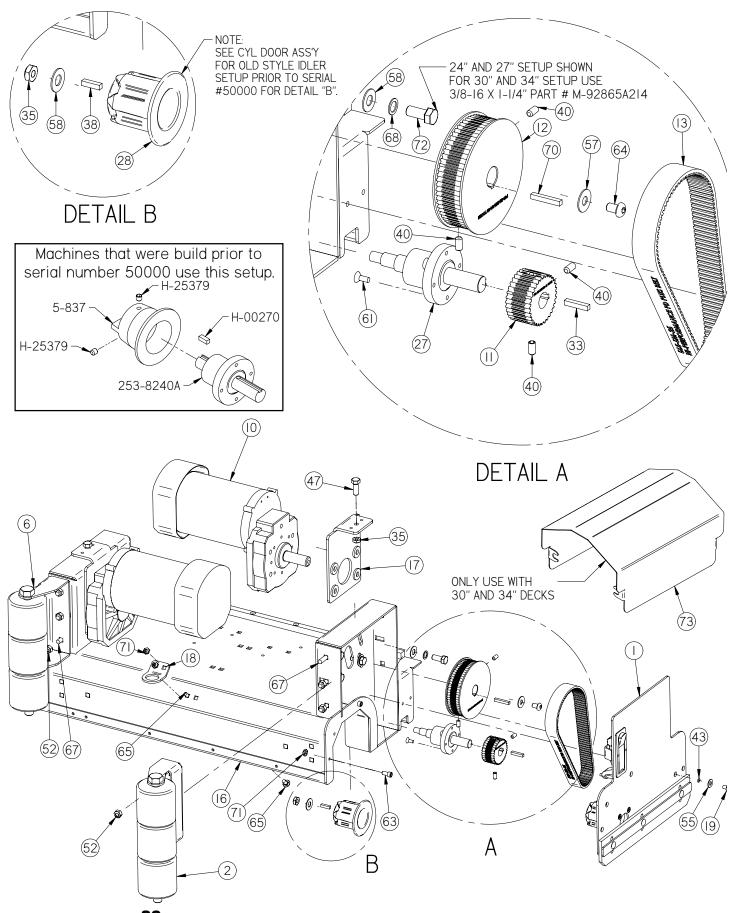
CYLINDRICAL DOOR ASSEMBLY

"NEW STYLE" DOOR ASSEMBLY SERIAL #50000 & GREATER

Item	Part Number	Part Description	Qty
- 1	253-9010	CYLINDRICAL WIPER	
2	253-9015	WIPER BAND	
3	253-9022	DRIVE COVER	
4	370-824IA	IDLER DRIVE BEARING	
5	370-8370	BRUSH DRIVER/IDLER (NEW STYLE)	
6	5-100	GROMMET	
7	5-130	DOOR LATCH	
8	H-00270	3/16" X 3/4" KEY	
9	H-0171004	JNYL 3/8- 24 SS	
10	H-71017	FW 3/8" X 7/8" SS	
	H-72682	FHP #10-32 X 1/2" SS	4
12	H-74419	CB I/4"- 20 X .75" SS	3
13	H-NJ04C	JNYL 1/4" - 20 SS	3

"OLD STYLE" DOOR ASSEMBLY PRIOR TO SERAIL #50000

Item	Part Number	Part Description	Qty
14	I-305	BEARING HOUSING	
15	253-8241	IDLER BEARING	
16	253-8370	CYLINDRICAL BRUSH IDLER	
17	253-9010	CYLINDRICAL WIPER	
18	253-9015	WIPER BAND	
19	253-9022	DRIVE COVER	
20	5-100	GROMMET	_
21	5-130	DOOR LATCH	
22	H-25382	SETSCREW, KCP, 1/4"-20 X 1/2"	2
23	H-72682	FHP #10-32 X 1/2" SS	4
24	H-74419	CB I/4"- 20 X .75" SS	3
25	H-K1432	3/16" X 1/2" KEY	
26	H-NJ04C	JNYL 1/4" - 20 SS	3



Item	Part Description	24" P/N PAINTED	24" P/N	27" P/N	27" P/N	30" P/N	30" P/N	34" P/N	34" P/N	Qty
,	CYLINDRICAL DOOR ASSEMBLY		STAINLESS	PAINTED	STAINLESS	PAINTED	STAINLESS	PAINTED	STAINLESS	2
2	ROLLER	21-1127								6
3	SPACER I/2 OD X I/4"	21-2211								2
4	ADJUSTABLE SOLUTION FLOW VALVE	21-4500	00.0000	05.0000	05.0000	00.0000	00.0000		00.000	1
5 6	HOPPER RAIL ROLLER BRACKET	22-8320 253-II28	22-8320	25-8320	25-8320	28-8320	28-8320	32-8320	32-8320	2
7	1/2" ID X 2-3/4" LG WIRE REINF. CLEAR TUBE	253-1606							1	I
8	1/2" ID X 12-1/4" LG WIRE REIF. CLEAR TUBE	253-1607								I
9	1/2" ID X 12-1/4" LG WIRE REINF. CLEAR TUBE	253-1607								ı
10 11	MOTOR, 24V, 3/4 HP, 350 RPM TIMING SPROCKET 32 TOOTH	253-211 253-8215	253-211	253-211	253-211	253-2222	253-2222	253-2222	253-2222	2
12	TIMING SPROCKET 68 TOOTH	253-8225						-	-	2
13	565-5M-25 HI-PERFORMANCE PD PLUS BELT	253-8230								2
14	DRIVE BEARING	253-8240								_
15 16	ADJUSTABLE LATERAL ARM BODY CYLINDRICAL BRUSHHEAD, 24"	253-8435 253-9000	253-5000	253-9027	253-5027	253-9030	253-5030	253-9034	253-5034	2
17	MOTOR ADJ BRACKET	253-9000	233-3000	200-9021	233-3021	233-3030	255-5050	255-5054	255-5054	2
18	QUICK DISCONNECT BRACKET	253-9003								I
19	THUMB SCREW	253-9024								2
20	24" HOPPER	253-9050	253-5050	253-9051	253-5051	253-9052	253-5052	253-9053	253-5053	H
2I 22	CYLINDRICAL LIFTING BRACKET, LH, 24" CYLINDRICAL LIFTING BRACKET, RH, 24"	253-9070 253-907I	253-9070 253-9071	253-9072 253-9073	253-9072 253-9073	253-9074 253-9075	253-9074 253-9075	253-9076 253-9077	253-9076 253-9077	<u> </u>
23	SCRUBDECK LIFT ARM, CYLINDRICAL	253-9590								i
24	3/8" ID, I/2" OD, I/4" LG BEARING	290-1233								8
25	ROD END, 3/8-24 LEFT HAND THREAD	290-9584						<u> </u>	├	2
26 27	ROD END, 3/8-24 RIGHT HAND THREAD BEARING HOUSING/BEARING	290-9585 370-8240A							 	2
28	BRUSH DRIVER/IDLER (NEW STYLE)	370-82408								2
29	BATTERY QUICK DISCONNECT	390-2575								ı
30	GROMMET-3/8 ID X I-I/2 0D X .375	4-446								6
31 32	RECESSED HANDLE INLINE FILTER	5-849 5-913				1			├──	+
33	3/16" X 1" KEY	H-01125								2
34	JNYL #10-32, 18-8 S/S	H-0129155								13
35	JNYL 3/8- 24 SS	H-0171004								4
36 37	BHSCS 1/4 - 20 X I" SS W/PELLET 3/8 ID X 5/8 OD SHIM	H-02223 H-02949				 			 	2
38	3/16" X 3/4" KEY	H-0953152							1	2
39	HB 5/8"- II X IO"	H-11333								2
40	SETSCREW, KCP, I/4"-20 X I/2"	H-25382								8
41 42	LH HX JAM .375-24 SS JNYL 5/8"- II	H-36956 H-37038							 	2
43	0-RING, 3/16" X 5/16" X #8 BUNA	H-66802							1	2
44	HCS 1/4"-20 X 1/2 SS"	H-70001								I
45	HCS 3/8"- 16 X I-I/2" SS	H-70109								2
46 47	HCS 3/8"- 16 X I-3/4" SS HCS 3/8"- 24 X I" S/S	H-70110 H-70142								2
48	HN 3/8"-16 SS	H-70712						-	+	2
49	HN I/4"- 28 SS	H-70730								Ī
50	HX JAM .375-24 SS	H-70832								2
51 52	NYLOK 1/4"- 20 SS NYLOK 5/16" - 18 SS	H-70860 H-7086I		—				<u> </u>	├	1 16
52 53	NYLOK 3/16 - 18 SS NYLOK 3/8"-16 SS	H-70862							 	4
54	KN #10-32 SS	H-70923								2
55	FW I/4 ID X 5/8 OD SS	H-71013								2
56 57	FW 5/16 ID X 3/4 0D SS	H-71015						<u> </u>	├	5
57 58	FW 5/16 ID X 7/8 0D SS FW 3/8 ID X 7/8 0D SS	H-71016 H-71017								2 16
59	LW 3/8" SS	H-71067				1		†		6
60	PPH #10-32 X 3/4" S/S	H-72534								2
61	FHP #10-32 X 1/2" SS	H-72682								8
62 63	FHP 10-32 X 3/4" SS SHCS 1/4-20 X 1/2 SS	H-72684 H-73459		-				 	 	6
64	BHSCS 5/16-18 X 1/2"	H-73777		 		1		 	 	2
65	CB I/4"- 20 X .5" SS	H-74417								4
66	CB 5/16"- 18 X 3/4" SS	H-74429								10
67	CB 5/16"- 18 X 1" SS	H-74430							├	6
68 69	WASHER, SERRATED BELLEVILLE, 3/8", S/S FW 3/8" GRADE 8	H-90895 H-98025				1		 	 	8
70	3/16" X 1 I/4" KEY	H-KI4320				1				2
71	JNYL 1/4" - 20 SS	H-NJ04C								9
72	HCS 3/8"-24 X 7/8" SS	M-92865A2I4							$ldsymbol{oxed}$	8
$\overline{}$	CDOMMET 0140 D V 1 0107 00 01311 11	11 00071101								
73 74	GROMMET, 3/4" ID X I-3/8" OD BUNA-N 3/4" DIA I HOLE TUBE STRAP	M-9307K8I M-9434T27								2 I

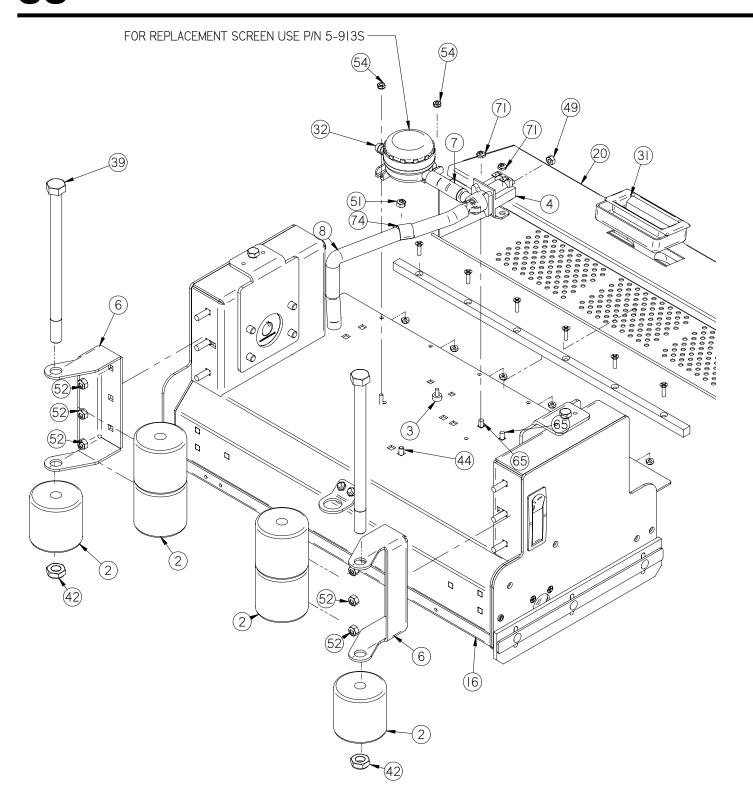
NOTE: ALL DECK SIZES USE THE SAME PARTS UNLESS OTHERWISE INDICATED IN COLUMNS ABOVE.

* (OPTIONAL) HD PACKAGE FOR 27" DECKS USE MOTOR P/N 253-2222.

MOTOR P/N 253-2222 LISTED ABOVE IS 24-VOLT, 1 HP, 350 RPM. THIS MOTOR USE'S (8) HCS 3/8-16 X 1", P/N H-70105.

MOTOR COVER P/N 253-2221 IS ONLY USED WITH MOTOR P/N 253-2222.

<u>"----</u>^^ 37^- \---



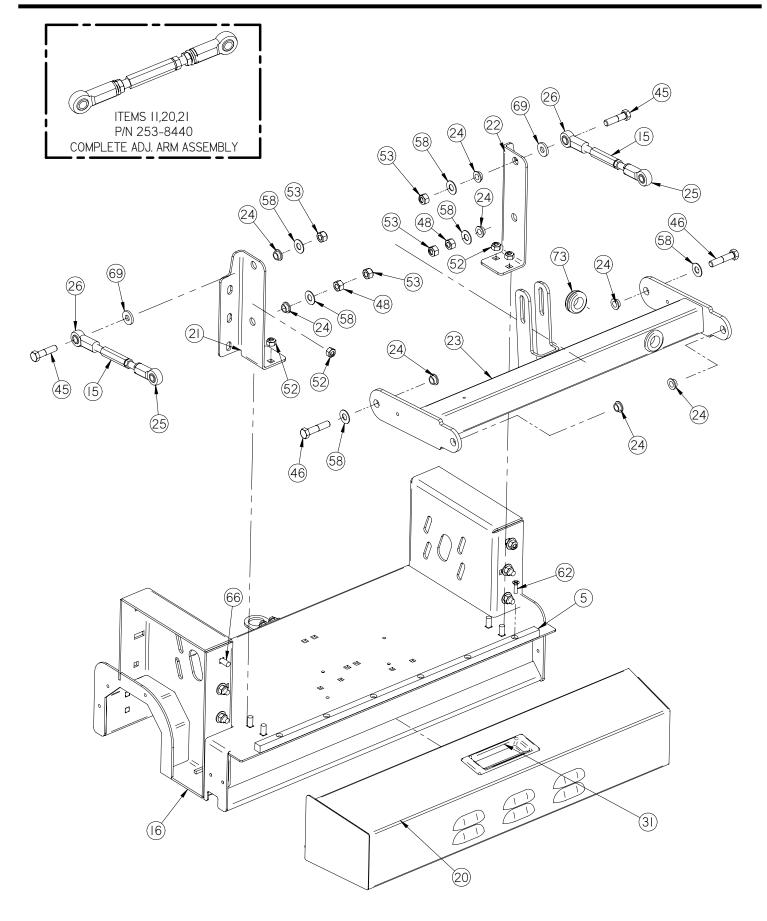
Item	Part Description	24" P/N PAINTED	24" P/N STAINLESS	27" P/N PAINTED	27" P/N STAINLESS	30" P/N PAINTED	30" P/N STAINLESS	34" P/N PAINTED	34" P/N STAINLESS	Qty
I	CYLINDRICAL DOOR ASSEMBLY									2
2	ROLLER	21-1127				<u> </u>				6
3	SPACER I/2 OD X I/4" ADJUSTABLE SOLUTION FLOW VALVE	2I-22II 2I-4500				 		 		2
5	HOPPER RAIL	22-8320	22-8320	25-8320	25-8320	28-8320	28-8320	32-8320	32-8320	i
6	ROLLER BRACKET	253-1128								2
7	I/2" ID X 2-3/4" LG WIRE REINF. CLEAR TUBE	253-1606				ļ		ļ		-
8	1/2" ID X 12-1/4" LG WIRE REIF. CLEAR TUBE 1/2" ID X 12-1/4" LG WIRE REINF. CLEAR TUBE	253-I607 253-I607				<u> </u>		ļ		-
10	MOTOR, 24V, 3/4 HP, 350 RPM	253-1607	253-211	253-211	253-211	253-2222	253-2222	253-2222	253-2222	2
II	TIMING SPROCKET 32 TOOTH	253-8215	200 211	200 211	200 211	LOO LLLL	200 2222	200 2222	200 2222	2
12	TIMING SPROCKET 68 TOOTH	253-8225								2
13	565-5M-25 HI-PERFORMANCE PD PLUS BELT	253-8230								2
14 15	DRIVE BEARING ADJUSTABLE LATERAL ARM BODY	253-8240 253-8435		-						2
16	CYLINDRICAL BRUSHHEAD, 24"	253-9000	253-5000	253-9027	253-5027	253-9030	253-5030	253-9034	253-5034	
17	MOTOR ADJ BRACKET	253-9002	200 0000	200 3021	200 0027	200 3000	200 0000	200 3004	200 0004	2
18	QUICK DISCONNECT BRACKET	253-9003								
19	THUMB SCREW	253-9024								2
20	24" HOPPER	253-9050	253-5050	253-9051	253-5051	253-9052	253-5052	253-9053	253-5053	
2I 22	CYLINDRICAL LIFTING BRACKET, LH, 24" CYLINDRICAL LIFTING BRACKET, RH, 24"	253-9070 253-9071	253-9070 253-9071	253-9072 253-9073	253-9072 253-9073	253-9074 253-9075	253-9074 253-9075	253-9076 253-9077	253-9076 253-9077	╅┼┤
23	SCRUBDECK LIFT ARM, CYLINDRICAL	253-9590	200-3011	200-3010	200-3010	200-3010	200-3010	200-3011	200-3011	\vdash
24	3/8" ID, I/2" OD, I/4" LG BEARING	290-1233								8
25	ROD END, 3/8-24 LEFT HAND THREAD	290-9584								2
26	ROD END, 3/8-24 RIGHT HAND THREAD	290-9585								2
27 28	BEARING HOUSING/BEARING BRUSH DRIVER/IDLER (NEW STYLE)	370-8240A 370-8370							 	2
29	BATTERY QUICK DISCONNECT	390-2575								
30	GROMMET-3/8 ID X I-I/2 OD X .375	4-446								6
31	RECESSED HANDLE	5-849								I
32	INLINE FILTER	5-913								- 1
33	3/16" X 1" KEY	H-01125						.		2
34 35	JNYL #10-32, 18-8 S/S JNYL 3/8- 24 SS	H-0129155 H-0171004				 		├──	-	13 4
36	BHSCS 1/4 - 20 X I" SS W/PELLET	H-02223								2
37	3/8 ID X 5/8 OD SHIM	H-02949								4
38	3/16" X 3/4" KEY	H-0953152								2
39	HB 5/8"- II X 10"	H-II333								2
40	SETSCREW, KCP, 1/4"-20 X 1/2" LH HX JAM .375-24 SS	H-25382 H-36956								8
42	JNYL 5/8"- II	H-37038				1				2
43	O-RING, 3/16" X 5/16" X #8 BUNA	H-66802								2
44	HCS I/4"-20 X I/2 SS"	H-7000I								I
45	HCS 3/8"- 16 X 1-1/2" SS	H-70109				ļ				2
46 47	HCS 3/8"- 16 X I-3/4" SS HCS 3/8"- 24 X I" S/S	H-70110 H-70142				 		-	-	2
48	HN 3/8"-16 SS	H-70712								2
49	HN I/4"- 28 SS	H-70730								
50	HX JAM .375-24 SS	H-70832								2
51	NYLOK 1/4"- 20 SS	H-70860								10
52 53	NYLOK 5/16" - 18 SS NYLOK 3/8"-16 SS	H-70861 H-70862				—		 	-	16 4
54	KN #10-32 SS	H-70923								2
55	FW I/4 ID X 5/8 OD SS	H-71013								2
56	FW 5/16 ID X 3/4 OD SS	H-71015								5
57	FW 5/16 ID X 7/8 0D SS	H-71016						ļ		2
58 59	FW 3/8 ID X 7/8 0D SS LW 3/8" SS	H-71017 H-71067						 	-	16 6
60	PPH #10-32 X 3/4" S/S	H-72534								2
61	FHP #10-32 X 1/2" SS	H-72682								8
62	FHP 10-32 X 3/4" SS	H-72684								6
63	SHCS I/4-20 X I/2 SS	H-73459								4
64 65	BHSCS 5/16-18 X I/2" CB I/4"- 20 X .5" SS	H-73777 H-74417						 		2
66	CB 5/16"- 18 X 3/4" SS	H-74417 H-74429						 	 	10
67	CB 5/16"- 18 X 1" SS	H-74430								6
68	WASHER, SERRATED BELLEVILLE, 3/8", S/S	H-90895								8
69	FW 3/8" GRADE 8	H-98025								10
70	3/16" X 1 1/4" KEY	H-KI4320		 						2
71 72	JNYL 1/4" - 20 SS HCS 3/8"-24 X 7/8" SS	H-NJ04C M-92865A214						 	-	9
73	GROMMET, 3/4" ID X I-3/8" OD BUNA-N	M-9307K8I								2
74	3/4" DIA I HOLE TUBE STRAP	M-9434T27								
73	MOTOR COVER	253-2221	l							

NOTE: ALL DECK SIZES USE THE SAME PARTS UNLESS OTHERWISE INDICATED IN COLUMNS ABOVE.

* (OPTIONAL) HD PACKAGE FOR 27" DECKS USE MOTOR P/N 253-2222.

MOTOR P/N 253-2222 LISTED ABOVE IS 24-VOLT, 1 HP, 350 RPM. THIS MOTOR USE'S (8) HCS 3/8-16 X 1", P/N H-70105. MOTOR COVER P/N 253-2221 IS ONLY USED WITH MOTOR P/N 253-2222. SEE COMMON WEAR PARTS PAGE FOR BRUSH SELECTION.





2	CYLINDRICAL DOOR ASSEMBLY		STAINLESS	PAINTED	STAINLESS	PAINTED	STAINLESS	PAINTED	STAINLESS	
_										2
	ROLLER	21-1127								6
3	SPACER I/2 OD X I/4" ADJUSTABLE SOLUTION FLOW VALVE	21-2211 21-4500								2
5	HOPPER RAIL	22-8320	22-8320	25-8320	25-8320	28-8320	28-8320	32-8320	32-8320	H
6	ROLLER BRACKET	253-II28	22 0020	20 0020	20 0020	20 0020	20 0020	02 0020	02 0020	2
7	1/2" ID X 2-3/4" LG WIRE REINF. CLEAR TUBE	253-1606								- 1
8	1/2" ID X 12-1/4" LG WIRE REIF. CLEAR TUBE	253-1607								
9	1/2" ID X 12-1/4" LG WIRE REINF. CLEAR TUBE	253-1607								
10	MOTOR, 24V, 3/4 HP, 350 RPM	253-211	253-211	253-211	253-211	253-2222	253-2222	253-2222	253-2222	2
11	TIMING SPROCKET 32 TOOTH TIMING SPROCKET 68 TOOTH	253-82I5 253-8225								2
13	565-5M-25 HI-PERFORMANCE PD PLUS BELT	253-8230		1						2
14	DRIVE BEARING	253-8240						i		
15	ADJUSTABLE LATERAL ARM BODY	253-8435								2
16	CYLINDRICAL BRUSHHEAD, 24"	253-9000	253-5000	253-9027	253-5027	253-9030	253-5030	253-9034	253-5034	\perp
17	MOTOR ADJ BRACKET	253-9002								2
18 19	QUICK DISCONNECT BRACKET THUMB SCREW	253-9003 253-9024		-				-		2
20	24" HOPPER	253-9050	253-5050	253-9051	253-5051	253-9052	253-5052	253-9053	253-5053	╁
21	CYLINDRICAL LIFTING BRACKET, LH, 24"	253-9070	253-9070	253-9072	253-9072	253-9074	253-9074	253-9076	253-9076	Ħ
22	CYLINDRICAL LIFTING BRACKET, RH, 24"	253-9071	253-9071	253-9073	253-9073	253-9075	253-9075	253-9077	253-9077	
23	SCRUBDECK LIFT ARM, CYLINDRICAL	253-9590								
24	3/8" ID, 1/2" OD, 1/4" LG BEARING	290-1233								8
25	ROD END, 3/8-24 LEFT HAND THREAD	290-9584						1		- 2
26	ROD END, 3/8-24 RIGHT HAND THREAD	290-9585		-				 		2
27 28	BEARING HOUSING/BEARING BRUSH DRIVER/IDLER (NEW STYLE)	370-8240A 370-8370						 		2
29	BATTERY QUICK DISCONNECT	390-2575								Ħ
30	GROMMET-3/8 ID X I-I/2 OD X .375	4-446								6
31	RECESSED HANDLE	5-849								
32	INLINE FILTER	5-913								
33	3/16" X I" KEY	H-01125								2
34	JNYL #10-32, 18-8 S/S	H-0129155								
35 36	JNYL 3/8- 24 SS BHSCS 1/4 - 20 X I" SS W/PELLET	H-0171004 H-02223								2
37	3/8 ID X 5/8 OD SHIM	H-02223								2
38	3/16" X 3/4" KEY	H-0953152								2
39	HB 5/8"- II X I0"	H-II333								- 2
40	SETSCREW, KCP, I/4"-20 X I/2"	H-25382								8
41	LH HX JAM .375-24 SS	H-36956								2
42	JNYL 5/8"- II	H-37038								1
43 44	0-RING, 3/16" X 5/16" X #8 BUNA HCS 1/4"-20 X 1/2 SS"	H-66802 H-70001				-				2
45	HCS 3/8"- 16 X 1-1/2" SS	H-70109								2
46	HCS 3/8"- 16 X I-3/4" SS	H-70110								2
47	HCS 3/8"- 24 X I" S/S	H-70142								2
48	HN 3/8"-16 SS	H-70712								2
49	HN I/4"- 28 SS	H-70730								
50	HX JAM .375-24 SS	H-70832								2
51	NYLOK 1/4" - 20 SS	H-70860								10
52 53	NYLOK 5/16" - 18 SS NYLOK 3/8"-16 SS	H-70861 H-70862								- 11
54	KN #10-32 SS	H-70923						<u> </u>		2
55	FW I/4 ID X 5/8 OD SS	H-71013								2
56	FW 5/16 ID X 3/4 OD SS	H-71015								- 5
57	FW 5/16 ID X 7/8 OD SS	H-71016								2
58	FW 3/8 ID X 7/8 0D SS	H-71017								- 10
59 60	LW 3/8" SS PPH #10-32 X 3/4" S/S	H-71067 H-72534		 				—		2
61	FHP #10-32 X 3/4 5/5	H-72682						 		- 8
62	FHP 10-32 X 3/4" SS	H-72684								
63	SHCS 1/4-20 X 1/2 SS	H-73459								
64	BHSCS 5/16-18 X 1/2"	H-73777								-
65	CB I/4"- 20 X .5" SS	H-74417								Ì
66	CB 5/16"- 18 X 3/4" SS	H-74429								- 1
67	CB 5/16"- 18 X 1" SS	H-74430		-		-				
68 69	WASHER, SERRATED BELLEVILLE, 3/8", S/S FW 3/8" GRADE 8	H-90895 H-98025						-		1
70	3/16" X 1/4" KEY	H-98025 H-KI4320								
71	JNYL 1/4" - 20 SS	H-NJ04C								-
72	HCS 3/8"-24 X 7/8" SS	M-92865A2I4						i		- 8
73	GROMMET, 3/4" ID X I-3/8" OD BUNA-N	M-9307K8I								- 1
74	3/4" DIA I HOLE TUBE STRAP	M-9434T27								

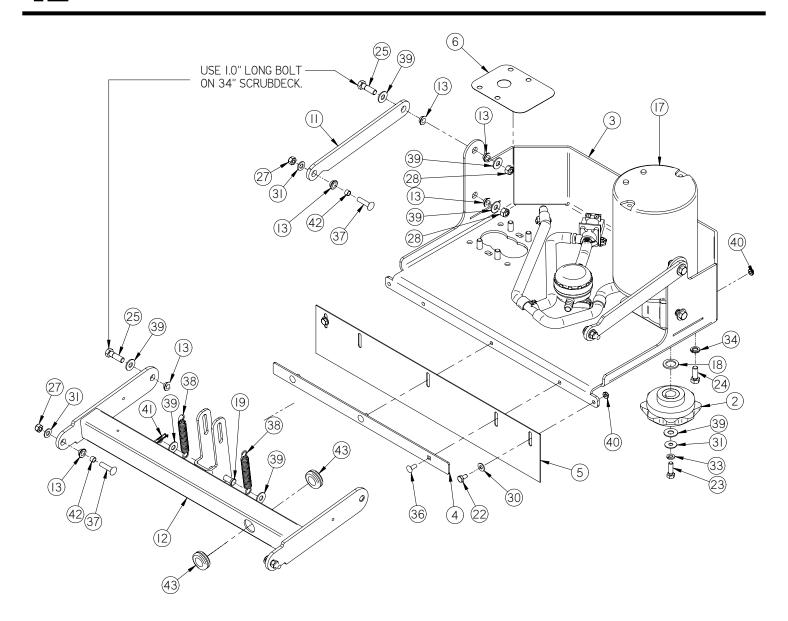
NOTE: ALL DECK SIZES USE THE SAME PARTS UNLESS OTHERWISE INDICATED IN COLUMNS ABOVE.

* (OPTIONAL) HD PACKAGE FOR 27" DECKS USE MOTOR P/N 253-2222.

MOTOR P/N 253-2222 LISTED ABOVE IS 24-VOLT, 1 HP, 350 RPM. THIS MOTOR USE'S (8) HCS 3/8-16 X 1", P/N H-70105.

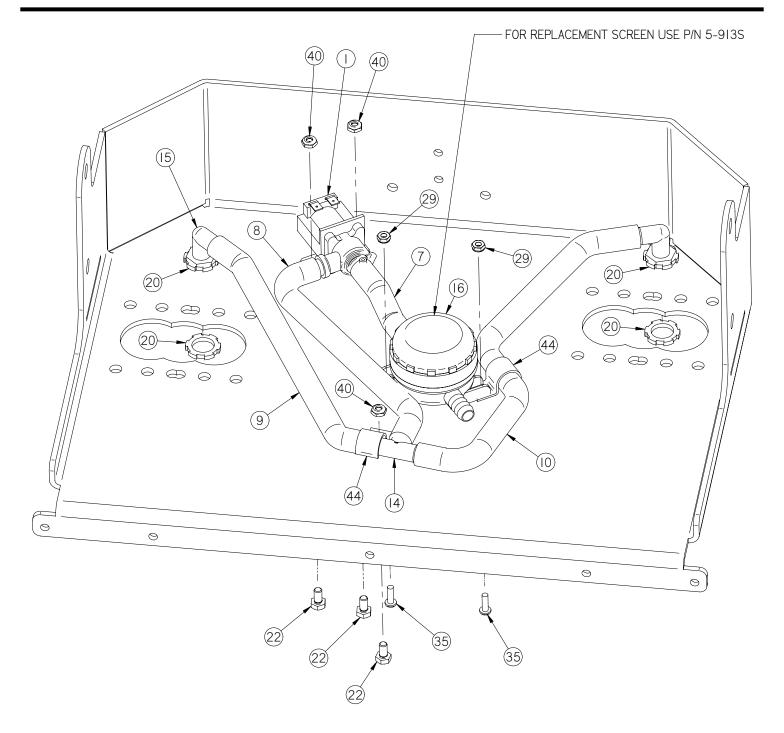
MOTOR COVER P/N 253-2221 IS ONLY USED WITH MOTOR P/N 253-2222.

SEE COMMON WEAR PARTS PAGE FOR BRUSH SELECTION.

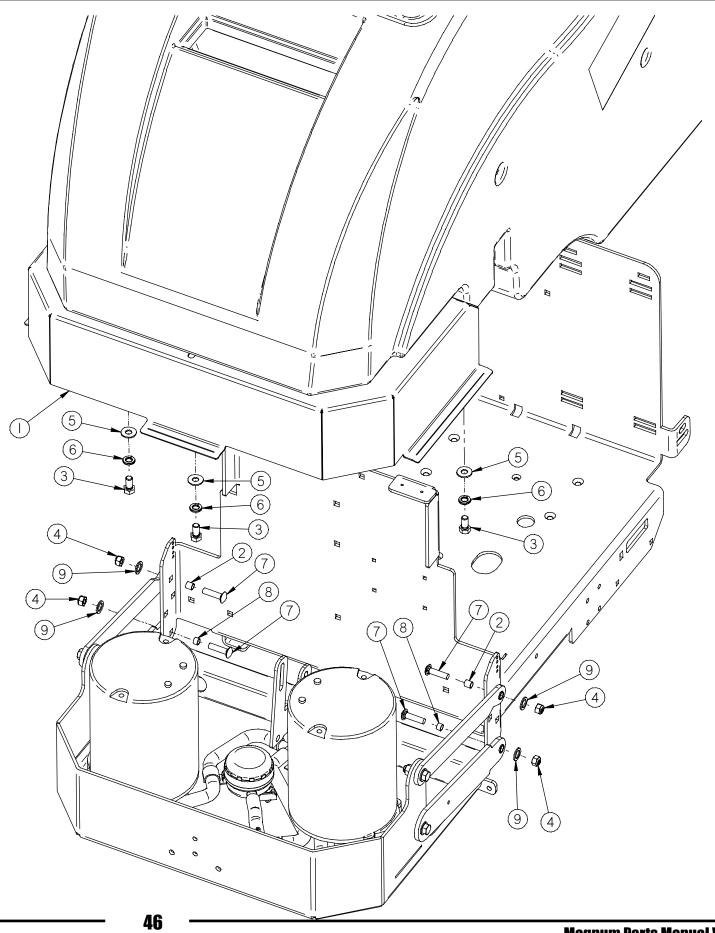


Item	Part Number	Stainless P/N	Part Description	Comments	Optional P/N	Optional Description	Qty
	21-4500		ADJUSTABLE SOLUTION FLOW VALVE				- 1
2	21-5000		BRUSH DRIVER				2
3	253-0402	253-0405	DISK SCRUB DECK				
4	253-1020		BAND, FRAME CURTAIN				-
5	253-1090		DISK DECK CURTAIN				
6	253-1140		BRUSH MOTOR CAP	OPTIONAL			2
7	253-1600		1/2" ID X 3-3/4" LG WIRE REINF. CLEAR TUBE				
8	253-1601		I/2" ID X 9-I/4" LG WIRE REINF. CLEAR TUBE				
9	253-1602		1/2" ID X 12-1/4" LG WIRE REINF. CLEAR TUBE				- 1
10	253-1603		1/2" ID X 16-1/4" LG WIRE REINF. CLEAR TUBE				- 1
Ш	253-4025		LATERAL ARM				2
12	253-9586		SCRUBDECK LIFT ARM, DISK				
13	290-1233		3/8" ID, I/2" OD, I/4" LG BEARING				12
14	5-446		1/2 " PLASTIC BARB TEE				
15	5-447		1/2 NPT X 1/2" BARB ELBOW				2
16	5-913		INLINE FILTER				
17	7-222		MOTOR, 24-V, 3/4 HP, 200 RPM		5-222	MOTOR, 24-V, I HP, 200 RPM	2
18	H-00222		FW 3/4 X I I/8 X 3/32 SS				2
19	H-0156943		3/8" X 3-1/2" CLEVIS PIN				
20	H-07005		I/2" NPT LOCKNUT				4
21	H-33080		FW 5/16" SS				4
22	H-70001		HCS I/4"-20 X I/2 SS"				5
23	H-70055		HCS 5/16"- 18 X 1" SS				2
24	H-70105		HCS 3/8"- 16 X I" SS				8
25	H-70107		HCS 3/8"- 16 X I-I/4" SS				4
26*	H-70730		HN I/4"- 28 SS				
27	H-7086I	†	NYLOK 5/16" - 18 SS				4
28	H-70862		NYLOK 3/8"-16 SS				4
29	H-70923		KN #10-32 SS				2
30	H-71013		FNW 1/4" X 5/8" SS				2
31	H-71016	 	FW 5/16" X 7/8" SS				2
32	H-71017		FW 3/8" X 7/8" SS				10
33	H-71065		LW 5/16" SS				2
34	H-71067		LW 3/8" SS				8
35	H-72517		PPH #10-32 X 5/8" SS				2
0.0	H-74418	 	CB I/4"- 20 X 5/8" S/S				3
36	H-74431	 	CB 5/16"- 18 X 1-1/4" SS	+		 	4
38	H-96544		SPRING, 4-1/8" LG X 9/16" OD (42E)	+		1	2
39	H-9900I	 	FW 3/8" SS	+		+	2
40	H-99001 H-NJ04C		JNYL 1/4" - 20 SS	+			8
			3/8" RUE RING COTTER				0
41	H-RUEI4		.312 ID X .375 OD X .25 LG BEARING SLEEVE	_		-	1
42	M-639IK403						4
43	M-9307K8I		GROMMET, 3/4" ID X I-3/8" OD BUNA-N				2
44	M-9434T27		3/4" DIA I HOLE TUBE STRAP				2

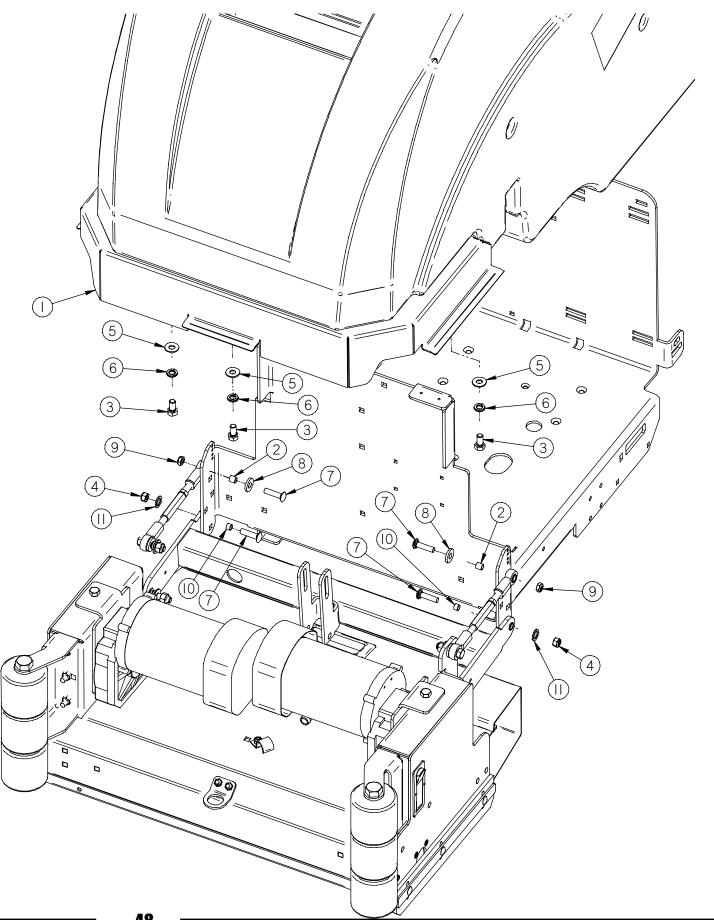




Item	Part Number	Stainless P/N	Part Description	Comments	Optional P/N	Optional Description	Qty
-	21-4500		ADJUSTABLE SOLUTION FLOW VALVE			,	ı
2	21-5000		BRUSH DRIVER				2
3	253-0402	253-0405	DISK SCRUB DECK				
4	253-1020		BAND, FRAME CURTAIN				
5	253-1090		DISK DECK CURTAIN				- 1
6	253-1140		BRUSH MOTOR CAP	OPTIONAL			2
7	253-1600		1/2" ID X 3-3/4" LG WIRE REINF. CLEAR TUBE				- 1
8	253-1601		I/2" ID X 9-I/4" LG WIRE REINF. CLEAR TUBE				- 1
9	253-1602		1/2" ID X 12-1/4" LG WIRE REINF. CLEAR TUBE				- 1
10	253-1603		1/2" ID X 16-1/4" LG WIRE REINF. CLEAR TUBE				- 1
Ш	253-4025		LATERAL ARM				2
12	253-9586		SCRUBDECK LIFT ARM, DISK				ı
13	290-1233		3/8" ID, I/2" OD, I/4" LG BEARING				12
14	5-446		1/2 " PLASTIC BARB TEE				
15	5-447		I/2 NPT X I/2" BARB ELBOW				2
16	5-913		INLINE FILTER				Ī
17	7-222		MOTOR, 24-V, 3/4 HP, 200 RPM		5-222	MOTOR, 24-V, I HP, 200 RPM	2
18	H-00222		FW 3/4 X I I/8 X 3/32 SS				2
19	H-0156943		3/8" X 3-1/2" CLEVIS PIN				
20	H-07005		1/2" NPT LOCKNUT				4
21	H-33080		FW 5/16" SS				4
22	H-70001		HCS 1/4"-20 X 1/2 SS"				5
23	H-70055		HCS 5/16"- 18 X 1" SS				2
24	H-70105		HCS 3/8"- 16 X I" SS				8
25	H-70107		HCS 3/8"- 16 X I-I/4" SS				4
26*	H-70730		HN I/4"- 28 SS				
27	H-70861		NYLOK 5/16" - 18 SS				4
28	H-70862		NYLOK 3/8"-16 SS				4
29	H-70923		KN #10-32 SS				2
30	H-71013		FNW I/4" X 5/8" SS				2
31	H-71016		FW 5/16" X 7/8" SS				2
32	H-71017		FW 3/8" X 7/8" SS				10
33	H-71065		LW 5/16" SS				2
34	H-71067		LW 3/8" SS				8
35	H-72517		PPH #10-32 X 5/8" SS				2
36	H-74418		CB I/4"- 20 X 5/8" S/S				3
37	H-74431		CB 5/I6"- I8 X I-I/4" SS				4
38	H-96544		SPRING, 4-1/8" LG X 9/16" OD (42E)				2
39	H-99001		FW 3/8" SS				2
40	H-NJ04C		JNYL 1/4" - 20 SS				8
41	H-RUE14		3/8" RUE RING COTTER				Т
42	M-639IK403		.312 ID X .375 OD X .25 LG BEARING SLEEVE				4
43	M-9307K8I		GROMMET, 3/4" ID X I-3/8" OD BUNA-N				2
44	M-9434T27		3/4" DIA I HOLE TUBE STRAP				2

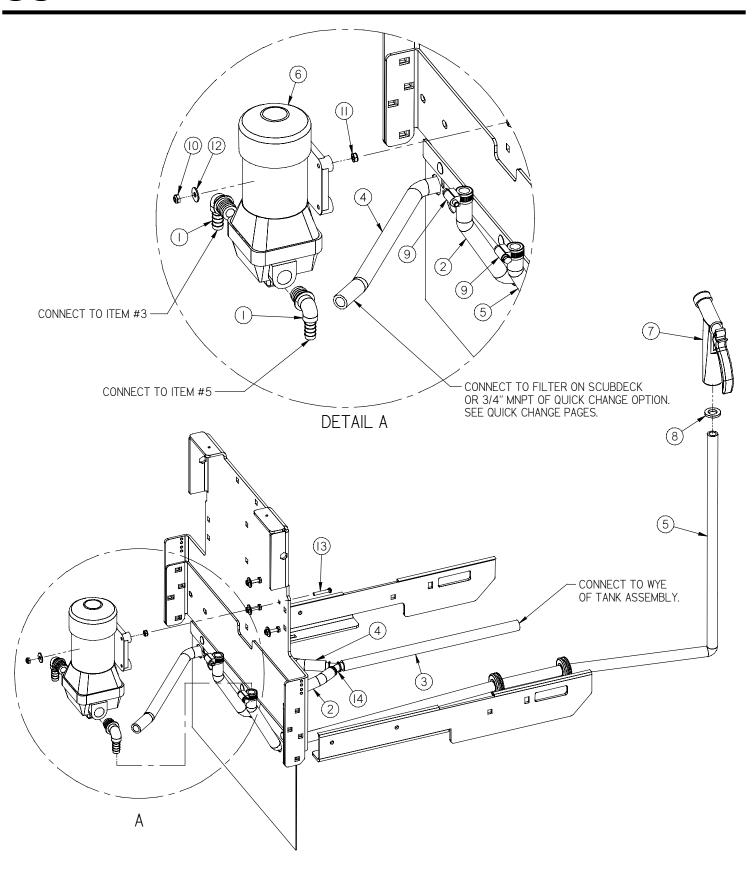


Item	Part Number	Part Description	Qty
	253-1142	BANDEAU COVER, DISK	
2	H-25336	.312 ID X .375 OD X .375 LG BEARING SLEEVE	2
3	H-70103	HCS 3/8"-16 X 3/4" SS	3
4	H-7086I	NYLOK 5/16" - 18 SS	4
5	H-71017	FW 3/8" X 7/8" SS	3
6	H-71067	LW 3/8" SS	3
7	H-74431	CB 5/16"- 18 X I-1/4" SS	4
8	M-639IK403	.312 ID X .375 OD X .25 LG BEARING SLEEVE	2
9	M-98126A739	SHIM, 1/2" ID X 3/4" OD X 1/16" THICK, S/S	4

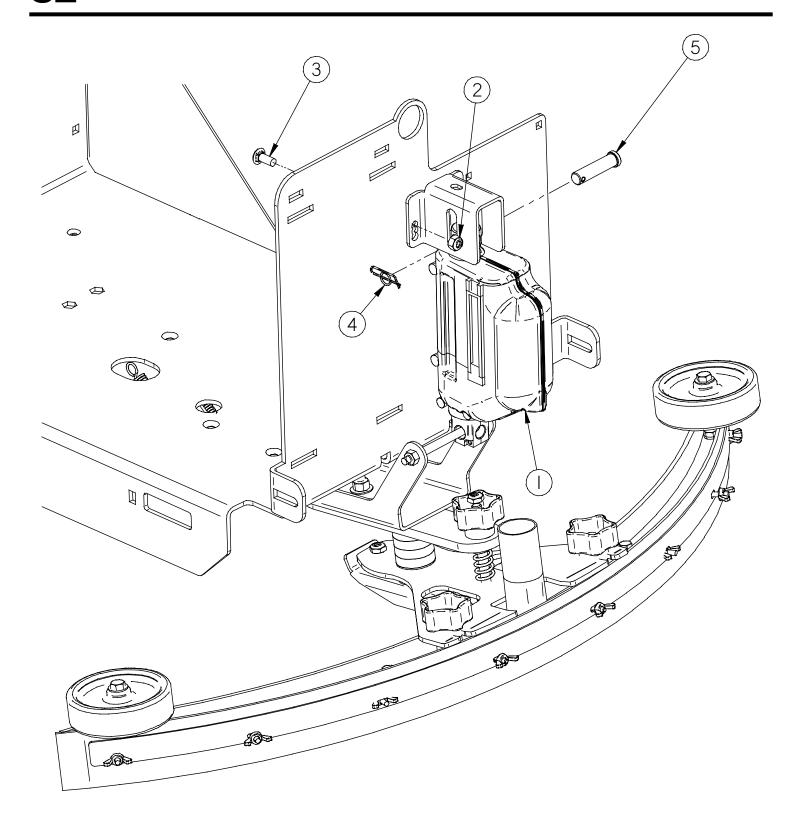


Item	Part Number	Part Description	Optional P/N	Optional Description	Qty
	253-1143	BANDEAU COVER, CYLINDRICAL	253-1144	BANDEAU COVER, SIDE BROOMS	
2	H-25336	.312 ID X .375 OD X .375 LG BEARING SLEEVE			2
3	H-70103	HCS 3/8"-16 X 3/4" SS			3
4	H-7086I	NYLOK 5/16" - 18 SS			2
5	H-71017	FW 3/8" X 7/8" SS			3
6	H-71067	LW 3/8" SS			3
7	H-74431	CB 5/16"- 18 X 1-1/4" SS			4
8	H-98025	FW 3/8" GRADE 8			2
9	H-NJ05C	JNYL 5/16"- 18 SS			2
10	M-639IK403	.312 ID X .375 OD X .25 LG BEARING SLEEVE			2
	M-98126A739	SHIM, I/2" ID X 3/4" OD X I/16" THICK, S/S			2

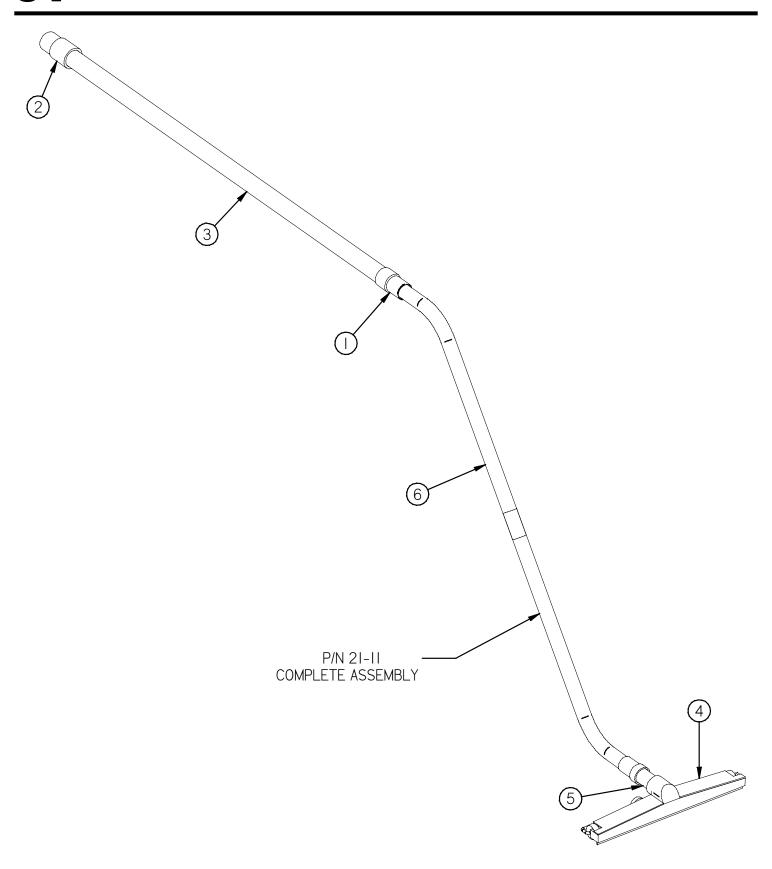




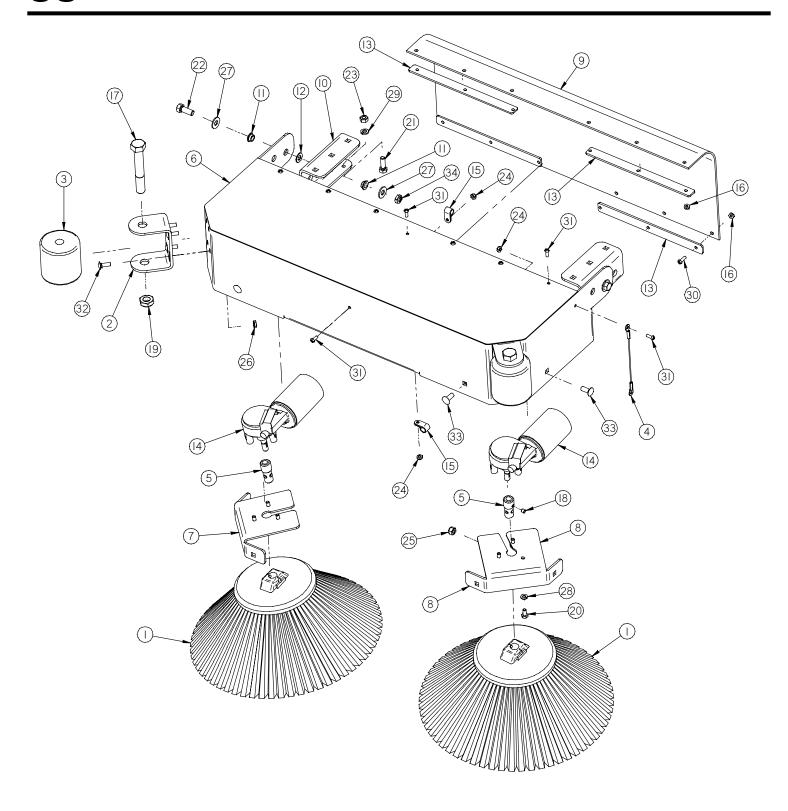
14	Dt NI I	Daniel Danasania di ana	Ο1
Item	Part Number	Part Description	Qty
	21-1601	I/2" BARBED ELBOW (PLASTIC)	2
2	253-1609	1/2" ID X 12-1/4 " LG WIRE REINF. CLEAR TUBE	
3	253-1613	1/2" ID X 13-1/2" LG WIRE REINF. CLEAR TUBE	
4	253-1614	I/2" ID X 24" LG WIRE REINF. CLEAR TUBE	
5	290-8960	GARDEN HOSE	
6	5-891	PUMP, WATER JET	
7	5-895	SPRAY NOZZLE	
8	H-0491686	.625 ID X I.125 OD RUBBER WASHER	
9	H-62005	HOSE CLAMP 5/8"- I-I/2" SS	2
10	H-70858	NYLOK #10-32 SS	4
Ш	H-70923	KN #10-32 SS	4
12	H-71010	FW #10 .218 x .687 S/S	4
13	H-72522	CB #10-32 X I-I/4" SS	4
14	M-5463K727	WYE, I/2", NYLON	



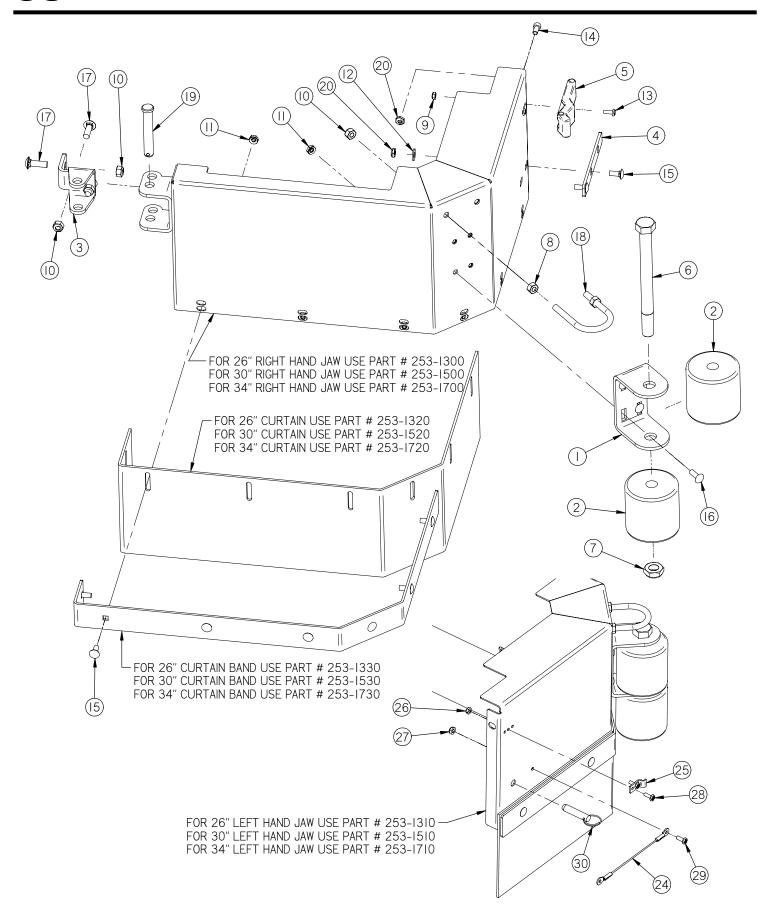
Item	Part Number	Part Description	Qty
1	253-2240	2" STROKE 24V ACTUATOR 450 LB LOAD	
2	H-7086I	NYLOK 5/16" - 18 SS	2
3	H-74429	CB 5/16"- 18 X 3/4" SS	2
4	H-RUE22	I/2" RUE RING COTTER	I
5	H-ZCP228	CLEVIS PIN, I/2" OD X 2" LG	I



Item	Part Number	Part Description	Qty
	21-4072	HOSE CUFF, I 1/2"	
2	290-7212	I-I/2" - 2" HOSE CUFF	
3	5-883	HOSE, VACUUM, I-I/2" X 15', W/CUFFS	
4	5-889	VACUUM NOZZLE	
5	7-884	COUPLER, S/S	
6	7-887	TWO PIECE CHROME VAC WAND	



			1 - 1
Item	Part No.	Part Description	Qty.
	I-402	SIDE BROOM POLYPROPYLENE	2
3	21-1126	ROLLER BRACKET	2
3	21-1127	ROLLER	2
4	21-4060	6" LANYARD	2
5	253-2443	COUPLER	2
6	253-4422	27" SIDE BROOM LIFT ARM	
7	253-4427	BRACKET, RIGHT	
8	253-4428	BRACKET, LEFT	
9	253-4429	SIDE BROOM CURTAIN	
10	253-4435	SIDE BRROM LIFT BRACKET	2
П	290-1233	3/8" ID, I/2" OD, I/4" LG BEARING	4
12	290-1247	FW BRONZE .75 OD X .375 ID X .0625 THK	2
13	4-529	CURTAIN CLAMP	4
14	8-220	SIDE BROOM MOTOR	2
15	H-0127288	#6 3/8" RUBBER LOOP CLAMP	2
16	H-0129155	JNYL #10-32, 18-8 S/S	12
17	H-11319	HB 5/8"- II X 4"	2
18	H-25379	SETSCREW, KCP, I/4"-20 X I/4"	2
19	H-37038	JNYL 5/8"- II	2
20	H-38558	HCS M6-I.0 X I4	6
21	H-70055	HCS 5/16"- 18 X I" SS	2
22	H-70105	HCS 3/8"- 16 X I" SS	2
23	H-70711	HN 5/16"- 18 SS	2
24	H-70858	NYLOK #10-32 SS	4
25	H-70861	NYLOK 5/16" - 18 SS	4
26	H-70925	KN 1/4-20 S/S	8
27	H-71017	FW 3/8" X 7/8" SS	4
28	H-71063	LW #6 SS	6
29	H-71065	LW 5/16" SS	2
30	H-71614	RPH #10-32 X 5/8" SS	6
31	H-72515	RPH #10-32 X 1/2" SS	10
32	H-74419	CB I/4"- 20 X .75" SS	8
33	H-74429	CB 5/16"- 18 X 3/4" SS	4
34	H-NJ06C	JNYL 3/8- 16 SS	2



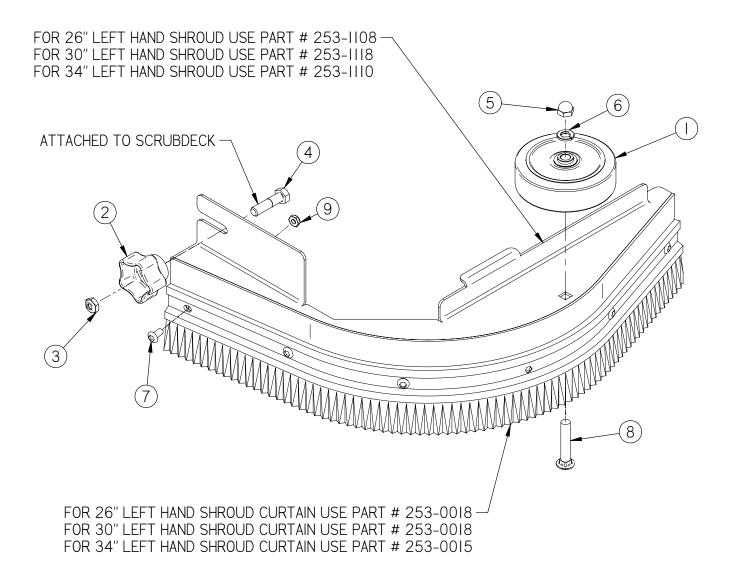
RIGHT JAW PARTS LIST

Item	Part Number	Part Description	Qty
	21-1126	ROLLER BRACKET	
2	21-1127	ROLLER	2
3	253-1160	JAW HINGE, INNER	
4	253-1350	JAW LOCK	
5	4-124	LATCH	
6	H-13327	HB 5/8"- II X 7.0"	
7	H-37038	JNYL 5/8"- 11	
8	H-70711	HN 5/16"- 18 SS	2
9	H-70856	NYLOK #8-32 SS	2
10	H-70861	NYLOK 5/16" - 18 SS	5
	H-70925	KN 1/4-20 S/S	П
12	H-71013	FNW 1/4" X 5/8" SS	2
13	H-72398	PPH #8-32 X I/2" S/S	2
14	H-73459	SHCS 1/4-20 X 1/2 SS	
15	H-74418	CB I/4"- 20 X 5/8" S/S	9
16	H-74419	CB I/4"- 20 X .75" SS	4
17	H-74430	CB 5/I6"- I8 X I" SS	3
18	H-74631	5/16-18 X 2 1/4" SS U BOLT	
19	H-CP238	I/2" X 3" CLEVIS PIN	
20	H-NJ04C	JNYL 1/4" - 20 SS	3

LEFT JAW PARTS LIST

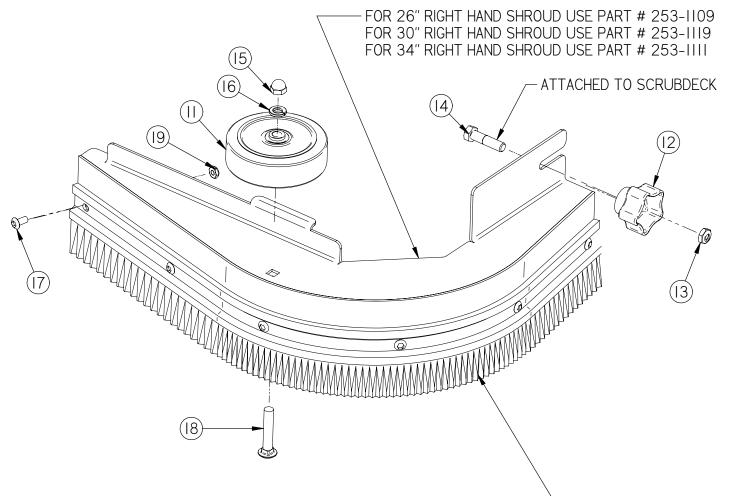
SAME PARTS AS RIGHT JAW EXCEPT WHAT'S LISTED BELOW

24	21-4060	6" LANYARD		
25	4-124	CLIP, LATCH		
26	H-70856	NYLOK #8-32 SS		
27	H-70858	NYLOK #10-32 SS		
28	H-72398	PPH #8-32 X I/2" S/S	- 1	
29	H-72515	PPH #10-32 X 1/2" S/S	-	
30	M-98404A368	DETENT RING PIN, 3/8" X .8"	- 1	



LEFT SHROUD

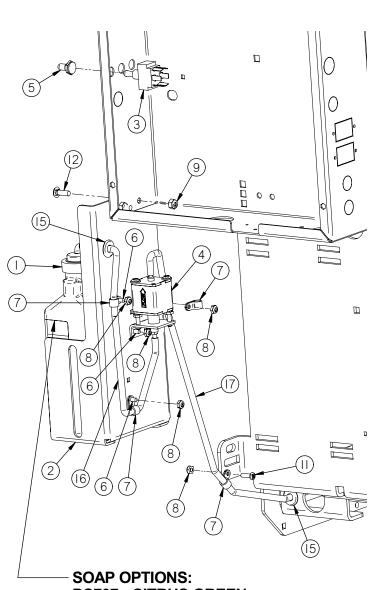
Item	Part Number	Part Description	Qty
	190-3030	4.0" WHEEL (GRAY)	
2	290-5787	STAR KNOB, 3/8-24 THREAD	
3	H-0171004	JNYL 3/8- 24 SS	
4	H-01729	HCS 3/8"- 24 X I-I/2" SS	
5	H-37710	3/8-16 LC ACORN NUT, NICKEL	
6	H-71067	LW 3/8" SS	
7	H-73752	BHSCS 1/4 - 20 X 5/8" SS	6
8	H-74439	CB 3/8"- 16 X 2.0" SS	
9	H-NJ04C	JNYL 1/4" - 20 SS	6



FOR 26" RIGHT HAND SHROUD CURTAIN USE PART # 253-0021 FOR 30" RIGHT HAND SHROUD CURTAIN USE PART # 253-0019 FOR 34" RIGHT HAND SHROUD CURTAIN USE PART # 253-0016

RIGHT SHROUD

Item	Part Number	Part Description	Qty
	190-3030	4.0" WHEEL (GRAY)	
12	290-5787	STAR KNOB, 3/8-24 THREAD	
13	H-0171004	JNYL 3/8- 24 SS	
14	H-01729	HCS 3/8"- 24 X I-I/2" SS	
15	H-37710	3/8-16 LC ACORN NUT, NICKEL	
16	H-71067	LW 3/8" SS	
17	H-73752	BHSCS 1/4 - 20 X 5/8" SS	6
18	H-74439	CB 3/8"- 16 X 2.0" SS	
19	H-NJ04C	JNYL 1/4" - 20 SS	6

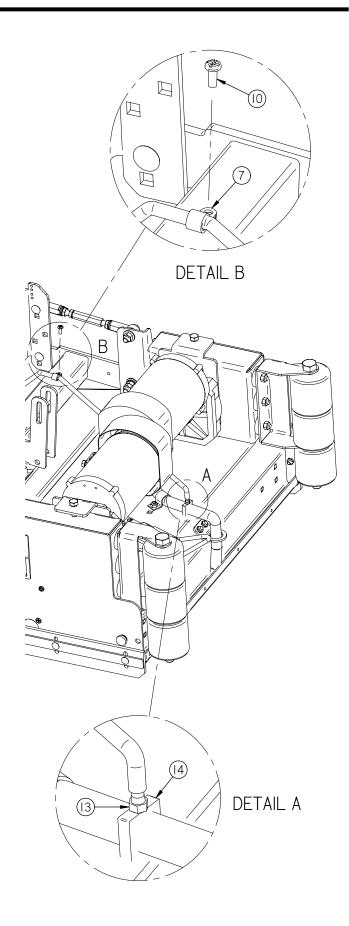


PC707 - CITRUS GREEN

PC733 - LOW pH PC755 - HIGH POWER

PC757 - GLOSS

PC797 - HD



ltem	Part Number	Part Description	Qty
ı	253-0115	SOAPJUG CAP	I
2	253-1760	SOAP TRAY, SINGLE	I
3	253-283	SWITCH, TOGGLE, ON/OFF/ON (DPDT)	I
4	253-8500	SOAP PUMP, 24V	I
5	H-01198	PROTECTIVE BOOT, TOGGLE SWITCH, IGREEN)	I
6	H-0172518	CB #10-32 X 1/2" SS	5
7	H-02239	3/8" NYLON LOOP CLAMP	5
8	H-70858	NYLOK #10-32 SS	6
9	H-70860	NYLOK I/4"- 20 SS	2
10	H-72515	PPH #10-32 X 1/2" S/S	I
Ш	H-72517	PPH #10-32 X 5/8" SS	I
12	H-74419	CB I/4"- 20 X .75" SS	2
13	M-2974K369	NYLON BARBED TUBE FITTING, 3/16 ID X I/16" NPT	I
14	M-5116K46	I/2" X I/2" BARB	I
15	M-9307K23	GROMMET, RUBBER 3/8 ID X 7/8 OD X 1/8 TH.	3
16	T-018CR2000	3/16" ID X 20" LG. C.R. TUBE	I
17	T-018CR7200	3/16" ID X 72" LG. C.R. TUBE	I

STANDARD WARRANTY POLICY (RPS Corporation)

RPS Corporation warrants its machines, parts and accessories to be free of manufacturer's defects for the periods specified below. Warranty will be granted at the sole discretion of RPS Corporation and is subject to final claim and parts review by R.P.S. Corporation and its vendors. This policy is effective January 1, 2010 and is subject to change on production units at a future date.

COVERAGE, EXCLUSIONS AND LIMITATIONS:

Coverage: All Models sold (Sweepers, Scrubbers, Burnishers)
Parts: 36 months / 1,500 hours on "Power On" hour meter

Labor: 12 months

Travel: 3 months (150 mile maximum)

Poly Tanks: 7 Years
OEM Parts: 3 months

Validity: Fully completed Machine Delivery Form (online or fax) is on record at RPS.

Limitation: Warranty will begin on date of machine installation to end-user or 6 months

after shipment from RPS Corp to the distributor if unsold at that time.

This warranty includes all parts on the machine except normal wear parts. Some of these exceptions are:

- 1. Any Brooms, Brushes, Pads or Pad Drivers including Center Clip Retainers
- 2. Floor Seals, Wipers, Splash Curtains, Squeegees or Gaskets.
- 3. Filters, Dust Collection Bags or Screens
- 4. The safety pins design to fail in shear, which are a fail-safe device
- 5. Belts, Hoses or Tubing.
- 6. Caster Wheels, Tires or internal tire tubes.
- 7. Vacuum motors with evidence of water/foam passage or more than 450 hours
- 8. Lights (Strobe, Headlights or bulbs).
- 9. The Batteries (see below).
 - ❖ NOT COVERED: Routine maintenance, adjustments or parts damaged from abuse, neglect, improper use of the machine, or lack of scheduled "daily, weekly, monthly" maintenance in accordance with our published PM Sheets.

POLY TANKS: 7 Years Coverage against leakage due to manufacturer's defect in materials or workmanship. **NOTE:** Freight coverage for 3-Years under the parts section of warranty.

BATTERIES: Warranted through battery manufacturer for **One (1) Year** (prorated) from the date of delivery. The battery manufacturer approves or denies the warranty coverage after analysis. We rely on solely on their review. **NOTE NOT COVERED:** Damage from lack of water, failure to use OEM charger, or non-distilled water.

,					
•					
					# #
	a				